For the Periods Ending September 30, 2022

Portfolio Description

- Strategy International Equity
- Manager Ninety One Asset Management and Allspring Global Investments
- Vehicle Non-Mutual Commingled
- Benchmark MSCI ACWI ex US
- Performance Inception Date June 2005 (Manager changes April 2011, October 2014 & October 2017)
- Fees Manager Fee 43 bps; Admin Fee 14.5 bps
- **Total Expenses** Approximately 62 bps

Portfolio Information

- Minimum initial investment \$50,000
- Minimum subsequent investments \$5,000
- Minimum redemption \$5,000
- The Portfolio is open once a month, on the first business day following the Portfolio Valuation date, to accept Member contributions or redemptions.
- The Portfolio is valued on the last business day of the month.
- The Administrator must have advance written notification of Member contributions or redemptions.

Portfolio Objectives and Constraints

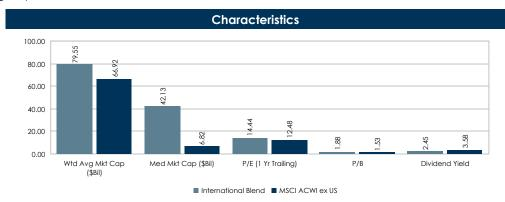
- Invests in developed and emerging markets outside the US. Maintains approximately equal weightings to both growth and value securities through a systematic rebalancing process.
- Outperform the MSCI ACWI ex US over a complete market cycle (usually 3 to 5 years).
- Rank above median in a relevant peer group universe.
- Stock values fluctuate in response to the activities of individual companies, the general market and economic conditions. Investments in foreign securities generally pose greater risk than domestic securities.

Dollar Growth Summary (\$000s)

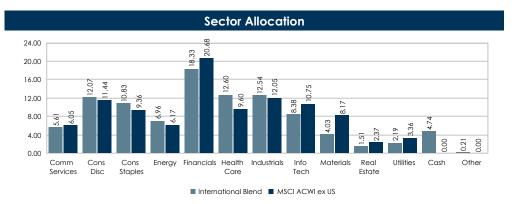
	3 Months	FYTD
Beginning Market Value	167,154	214,769
Net Additions	-271	-2,889
Return on Investment	-15,498	-60,495
Ending Market Value	151,385	151,385

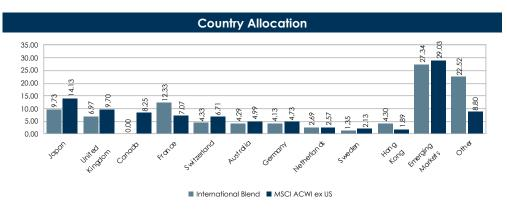
For the Periods Ending September 30, 2022

Manager Allocation			
Name	Market Value (\$000s)	Allocation (%)	
Total International Blend	151,385	100.00	
Ninety One International Dynamic Fund	138,009	91.16	
Allspring EM Large/Mid Cap Eq	13,376	8.84	

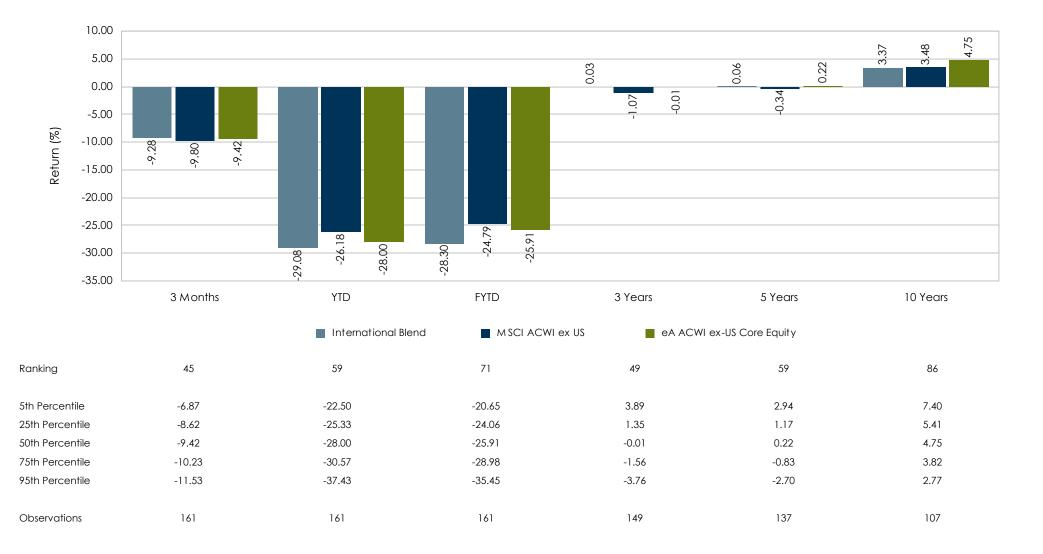


Dollar Growth Summary (\$000s)			
	3 Months	FYTD	
Beginning Market Value	167,154	214,769	
Net Additions	-271	-2,889	
Return on Investment	-15,498	-60,495	
Ending Market Value	151,385	151,385	



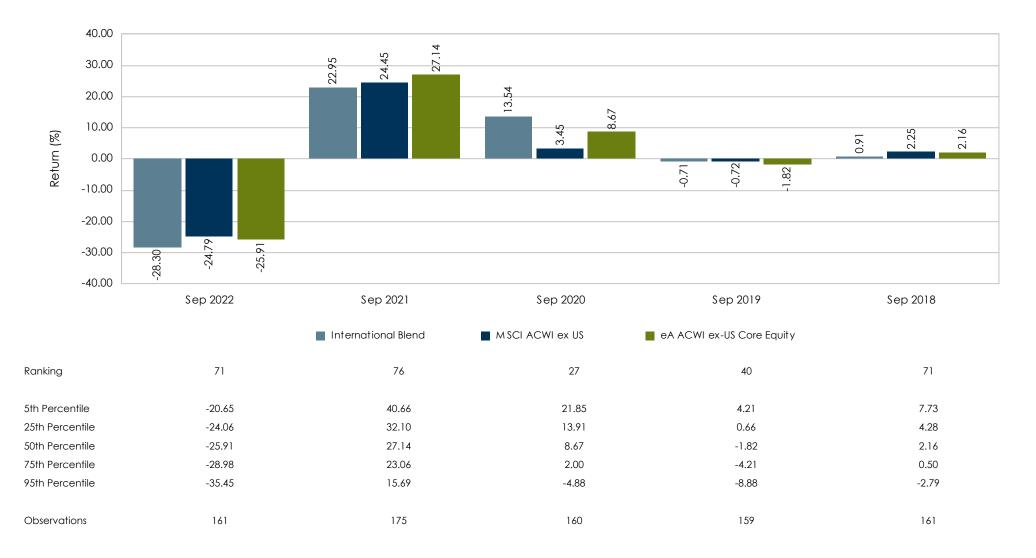


For the Periods Ending September 30, 2022



The rankings represent the portfolio's returns versus a peer universe. The rankings are on a scale of 1 to 100 with 1 being the best.

For the One Year Periods Ending September



The rankings represent the portfolio's returns versus a peer universe. The rankings are on a scale of 1 to 100 with 1 being the best.