For the Periods Ending December 31, 2018

Portfolio Description

- Strategy International Equity
- Manager Investec Asset Management and Wells Capital Management
- Vehicle Non-Mutual Commingled
- Benchmark MSCI ACWI ex US
- Performance Inception Date June 2005 (Manager changes April 2011, October 2014 & October 2017)
- Fees Manager Fee 43 bps; Admin Fee 14.5 bps
- **Total Expenses** Approximately 62 bps

Portfolio Information

- Minimum initial investment \$50,000
- Minimum subsequent investments \$5,000
- Minimum redemption \$5,000
- The Portfolio is open once a month, on the first business day following the Portfolio Valuation date, to accept Member contributions or redemptions.
- The Portfolio is valued on the last business day of the month.
- The Administrator must have advance written notification of Member contributions or redemptions.

Portfolio Objectives and Constraints

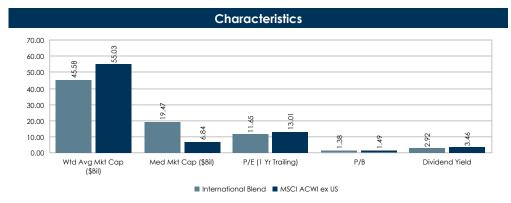
- Invests in developed and emerging markets outside the US. Maintains approximately equal weightings to both growth and value securities through a systematic rebalancing process.
- Outperform the MSCI ACWI ex US over a complete market cycle (usually 3 to 5 years).
- Rank above median in a relevant peer group universe.
- Stock values fluctuate in response to the activities of individual companies, the general market and economic conditions. Investments in foreign securities generally pose greater risk than domestic securities.

Dollar Growth Summary (\$000s)

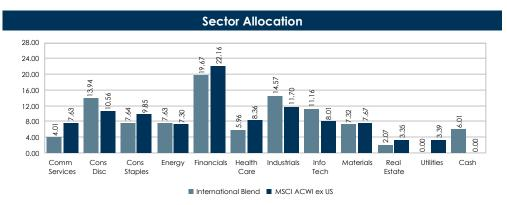
	FYTD	1 Year
Beginning Market Value	122,014	134,776
Net Additions	8,240	694
Return on Investment	-15,927	-21,144
Ending Market Value	114,327	114,327

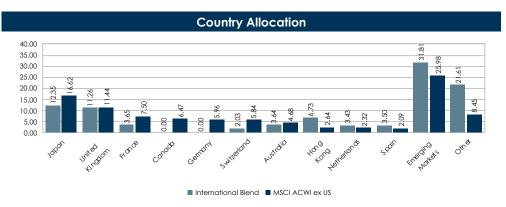
For the Periods Ending December 31, 2018

Manager Allocation			
Name	Market Value (\$000s)	Allocation (%)	
Total International Blend	114,327	100.00	
Investec International Dynamic Fund	100,664	88.05	
Wells Capital EM Large/Mid Cap Fund	13,663	11.95	

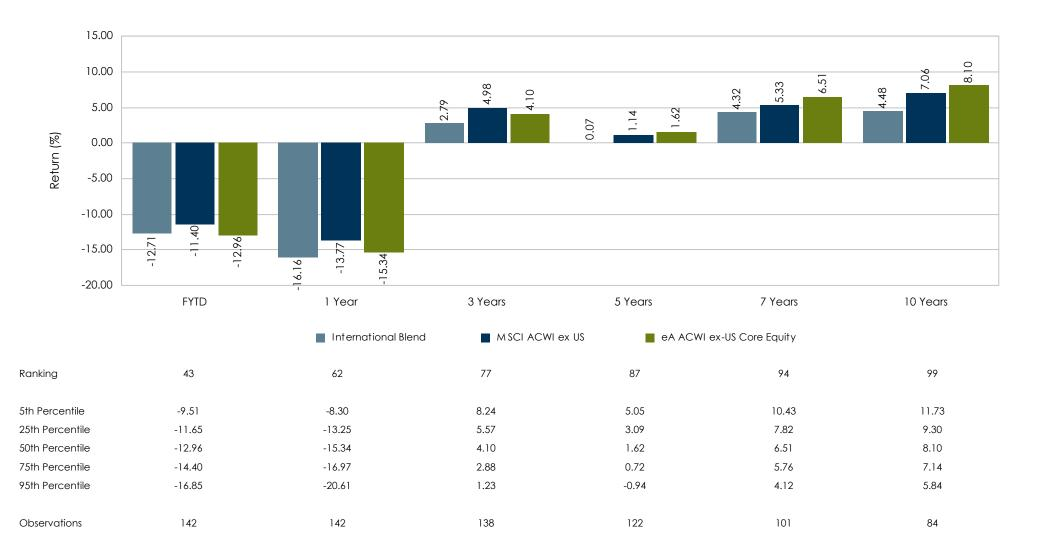


Dollar Growth Summary (\$000s)				
	FYTD	1 Year		
Beginning Market Value	122,014	134,776		
Net Additions	8,240	694		
Return on Investment	-15,927	-21,144		
Ending Market Value	114,327	114,327		



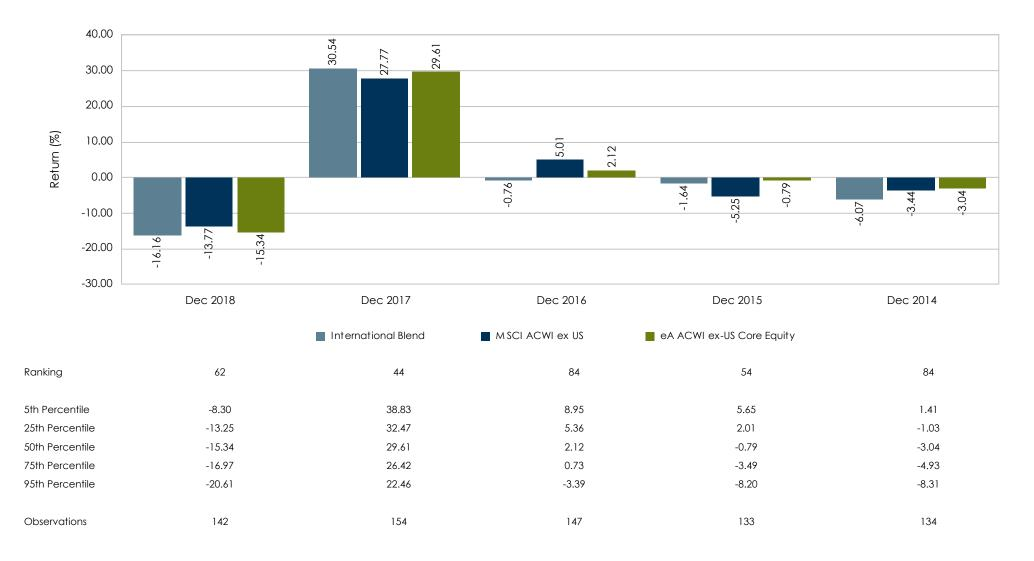


For the Periods Ending December 31, 2018



The rankings represent the portfolio's returns versus a peer universe. The rankings are on a scale of 1 to 100 with 1 being the best.

For the One Year Periods Ending December



The rankings represent the portfolio's returns versus a peer universe. The rankings are on a scale of 1 to 100 with 1 being the best.