FMIvT Expanded High Yield Bond Fund

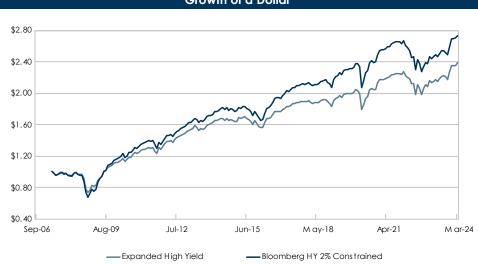
For the Periods Ending March 31, 2024

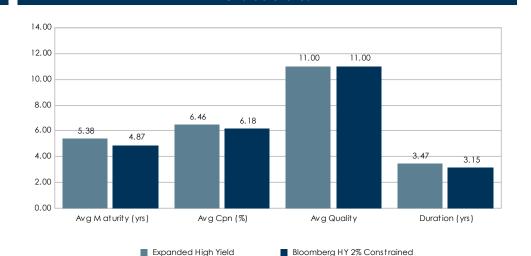
Portfolio Description	Portfolio Information		
Strategy Expanded High Yield Fixed Income	Minimum initial investment \$50,000		
Manager Oaktree Capital Management	Minimum subsequent investments \$5,000		
Vehicle Non-Mutual Commingled	Minimum redemption \$5,000		
Benchmark Barclays HY 2% Constrained	The Portfolio is open once a month, on the first business day following a		
Performance Inception Date June 2007	Portfolio Valuation date, to accept Member contributions or redemptions.		
Fees Manager Fee - 55 bps; Admin Fee - 14.5 bps	 The Portfolio is valued on the last business day of the month. The Administrator must have advance written notification of Member contributions or redemptions. 		
Total Expenses Approximately 76 bps			

Portfolio Objectives and Constraints	Dollar Growth Summary (\$000s)		
 Invests in the domestic and European high yield markets through investment in	Beginning Market Value	FYTD	1 Year
below investment grade corporate fixed income securities.		53.048	51,666
 Outperform the Bloomberg HY 2% Constrained over a complete market cycle	Net Additions	-76	-143
(usually 3 to 5 years).	Return on Investment	4,302	5,751
 Rank above median in a relevant peer group universe. 	Income	1,863	3,456
The Portfolio is subject to interest rate, credit and liquidity risk, which may	Gain/Loss	2,439	2,295
cause a loss of principal. Neither the Fund nor its yield is guaranteed by the US	Ending Market Value	57,274	57,274
Government.			

FMIvT Expanded High Yield Bond Fund

For the Periods Ending March 31, 2024

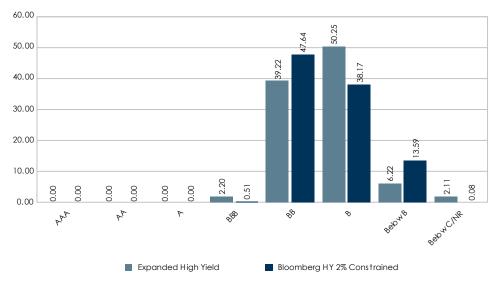




Characteristics

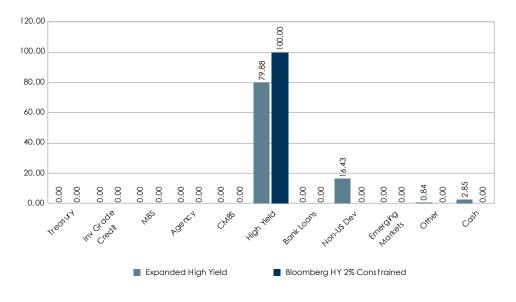
Growth of a Dollar

Quality Allocation



Characteristic and allocation charts represents data of the Oaktree High Yield Fund, LP (Limited Partnership).

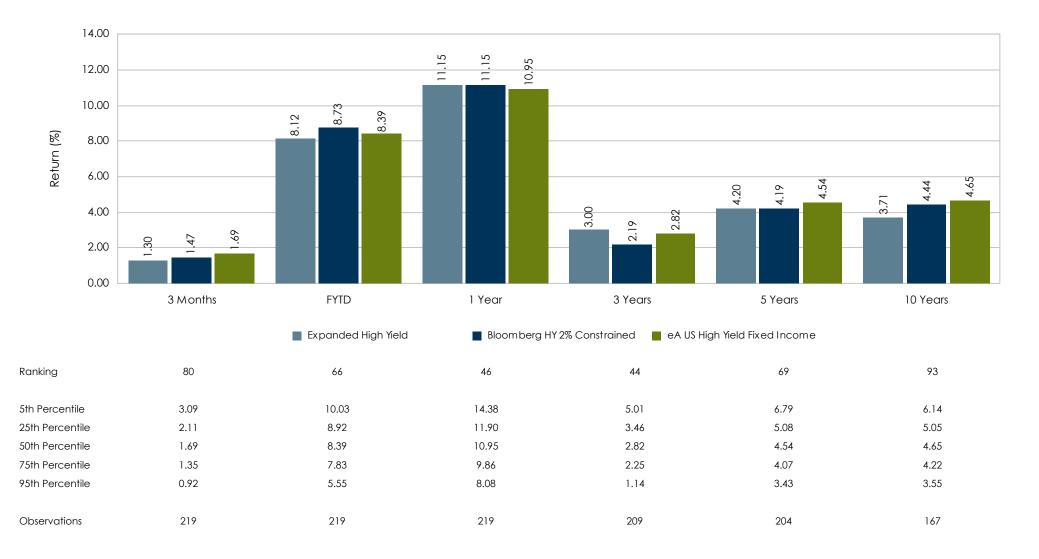
Sector Allocation



The Other sector consists of ABS, CMO, Convertibles, Municipals, Private Placements/144As and TIPS.

FMIvT Expanded High Yield Bond Fund

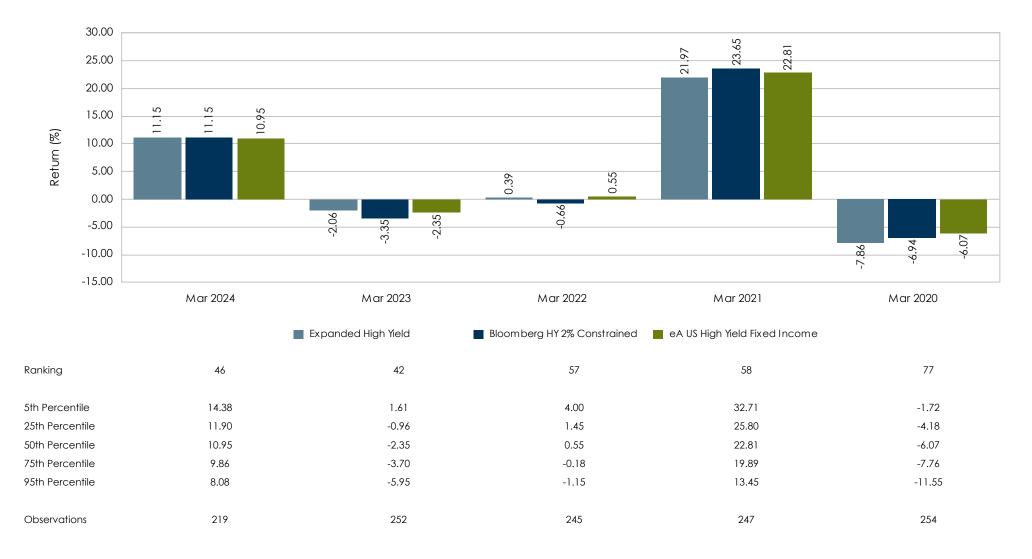
For the Periods Ending March 31, 2024



The rankings represent the portfolio's returns versus a peer universe. The rankings are on a scale of 1 to 100 with 1 being the best.

FMIvT Expanded High Yield Bond Fund

For the One Year Periods Ending March



The rankings represent the portfolio's returns versus a peer universe. The rankings are on a scale of 1 to 100 with 1 being the best.