For the Periods Ending March 31, 2021

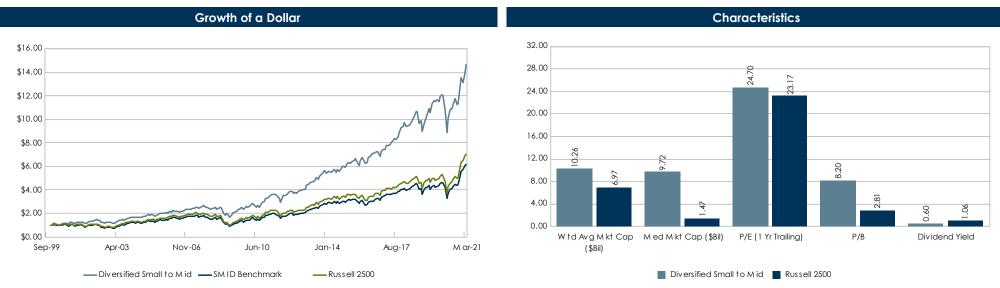
Portfolio Description	Portfolio Information	
Strategy Small to Mid (SMID) (Strategy change in 2010)	Minimum initial investment \$50,000	
Manager Atlanta Capital Management Company	Minimum subsequent investments \$5,000	
Vehicle Separately Managed Account	Minimum redemption \$5,000	
Benchmark A blend of Russell 2500 and Russell 2000	 The Portfolio is open once a month, on the first business day following the Portfolio Valuation date, to accept Member contributions or redemptions. 	
Performance Inception Date January 2000		
Fees Manager Fee - 45 bps; Admin Fee - 14.5 bps	The Portfolio is valued on the last business day of the month.	
Total Expenses Approximately 63 bps	The Administrator must have advance written notification of Member contributions or redemptions.	

- Invests in small to mid cap core style common stocks of companies domiciled in the US or traded on the New York Stock Exchange.
- Outperform a blended index of the Russell 2500 beginning June 1, 2010 and the Russell 2000 prior to that, over a complete market cycle (usually 3 to 5 years).
- Rank above median in a relevant peer group universe.
- Stock values fluctuate in response to the activities of individual companies, the general market and economic conditions. Shares of the Portfolio are neither insured nor guaranteed by any US Government agency, including the FDIC.

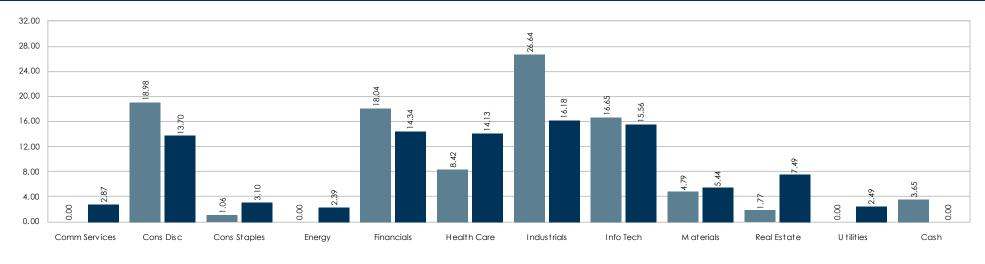
Dollar Growin Summary (Suus)		
	FYTD	1 Year
Beginning Market Value	132,414	105,858
Net Additions	-38	-1,162
Return on Investment	40,525	68,205
Income	523	974
Gain/Loss	40,003	67,231
Ending Market Value	172,901	172,901

Dollar Growth Summary (\$000s)

For the Periods Ending March 31, 2021

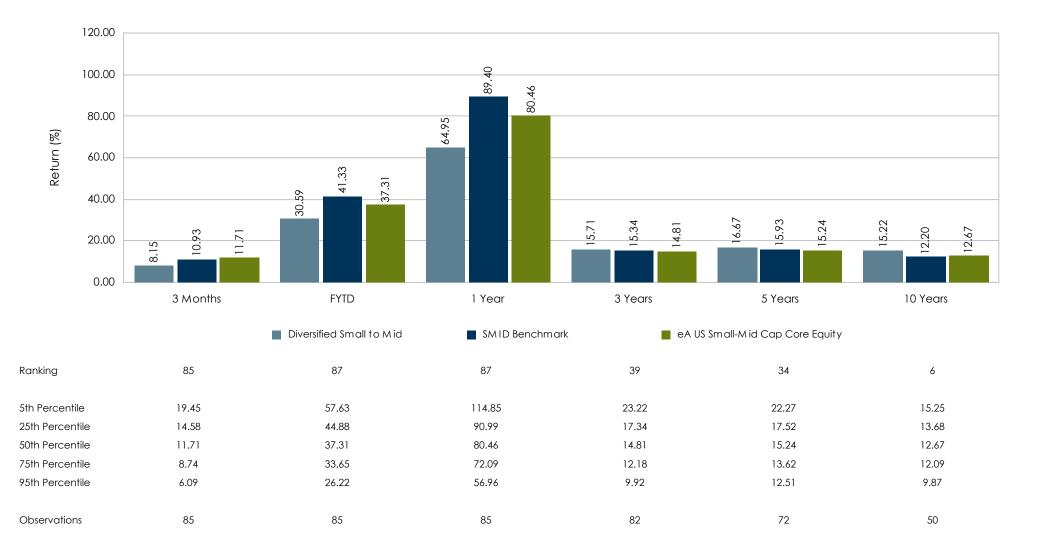






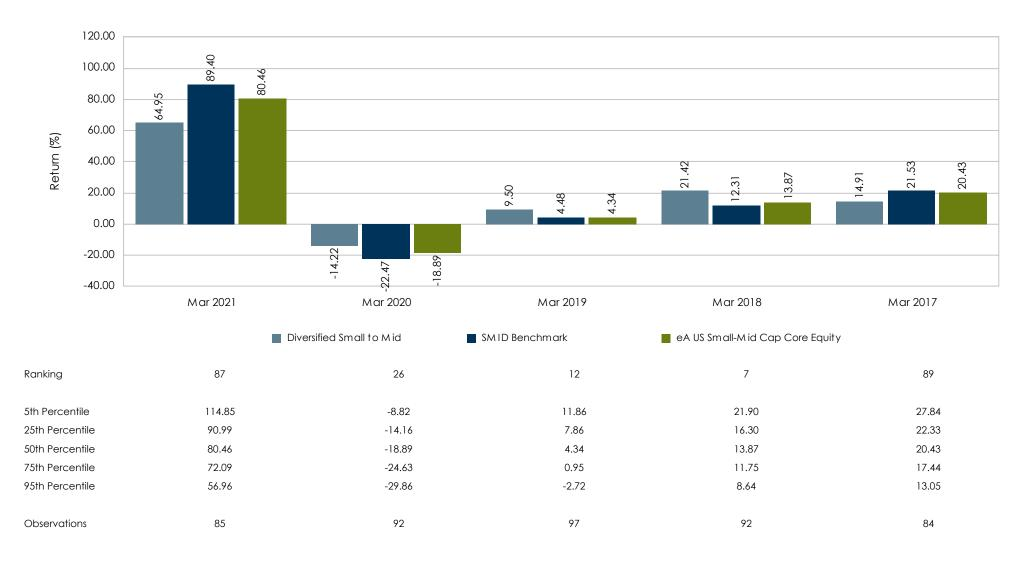
Diversified Small to Mid Russell 2500

For the Periods Ending March 31, 2021



The rankings represent the portfolio's returns versus a peer universe. The rankings are on a scale of 1 to 100 with 1 being the best.

For the One Year Periods Ending March



The rankings represent the portfolio's returns versus a peer universe. The rankings are on a scale of 1 to 100 with 1 being the best.