FMIvT International Equity Portfolio

For the Periods Ending June 30, 2019

Portfolio Description	Portfolio Information	
Strategy International Equity	Minimum initial investment \$50,000	
Manager Investec Asset Management and Wells Capital Management	Minimum subsequent investments \$5,000	
Vehicle Non-Mutual Commingled	Minimum redemption \$5,000	
Benchmark MSCI ACWI ex US	The Portfolio is open once a month, on the first business day following the	
Performance Inception Date June 2005 (Manager changes April 2011,	Portfolio Valuation date, to accept Member contributions or redemptions.	
October 2014 & October 2017)	The Portfolio is valued on the last business day of the month.	
Fees Manager Fee - 43 bps; Admin Fee - 14.5 bps	The Administrator must have advance written notification of Member	
Total Expenses Approximately 62 bps	contributions or redemptions.	

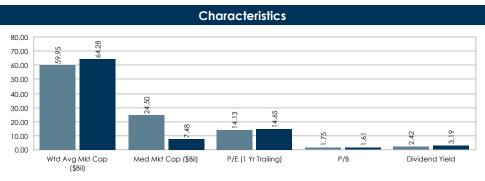
Portfolio Objectives and Constraints	Dollar Gr	owth Summary (\$000s)	
 Invests in developed and emerging markets outside the US. Maintains approximately equal weightings to both growth and value securities through 	Beginning Market Value	FYTD 122,014	1 Year 121,750
a systematic rebalancing process.	Net Additions	1,165	943
 Outperform the MSCI ACWI ex US over a complete market cycle (usually 3 to 5 years). 	Return on Investment	3,327	3,814
	Ending Market Value	126,506	126,506

- Rank above median in a relevant peer group universe.
- Stock values fluctuate in response to the activities of individual companies, the general market and economic conditions. Investments in foreign securities generally pose greater risk than domestic securities.

FMIvT International Equity Portfolio

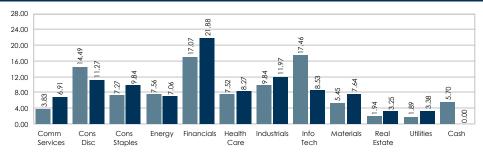
For the Periods Ending June 30, 2019

Manager Allocation			
Name	Market Value (\$000s)	Allocation (%)	
Total International Blend	126,506	100.00	
Investec International Dynamic Fund	113,045	89.36	
Wells Capital EM Large/Mid Cap Fund	13,462	10.64	

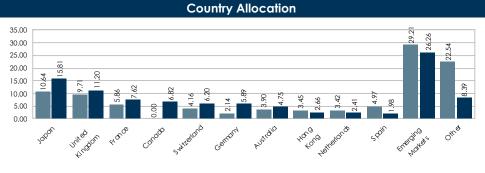


■ International Blend ■ MSCI ACWI ex US

Sector Allocation



■ International Blend ■ MSCI ACWI ex US

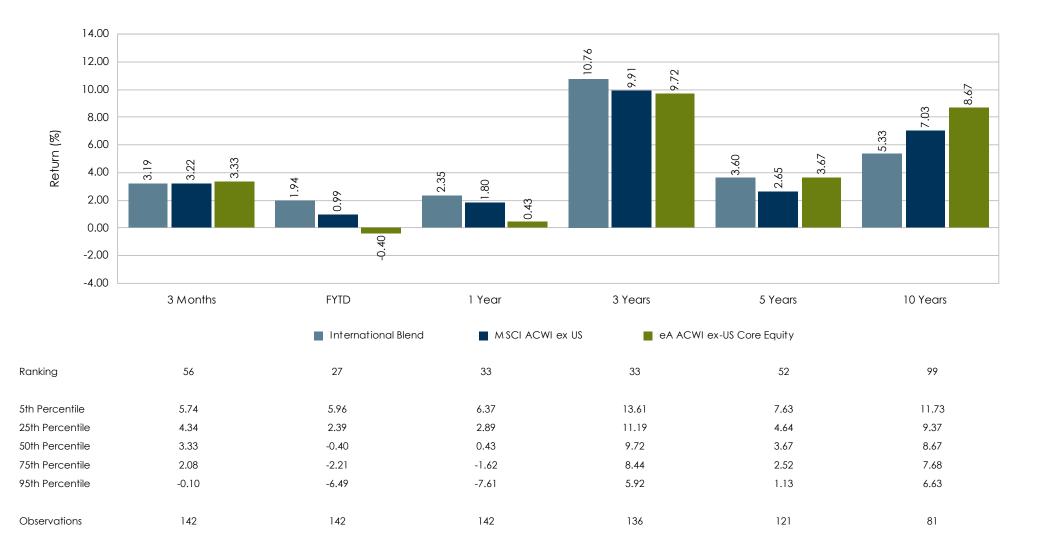


■ International Blend ■ MSCI ACWI ex US

Dollar Growth Summary (\$000s)			
	FYTD	1 Year	
Beginning Market Value	122,014	121,750	
Net Additions	1,165	943	
Return on Investment	3,327	3,814	
Ending Market Value	126,506	126,506	
	120,000		

FMIvT International Equity Portfolio

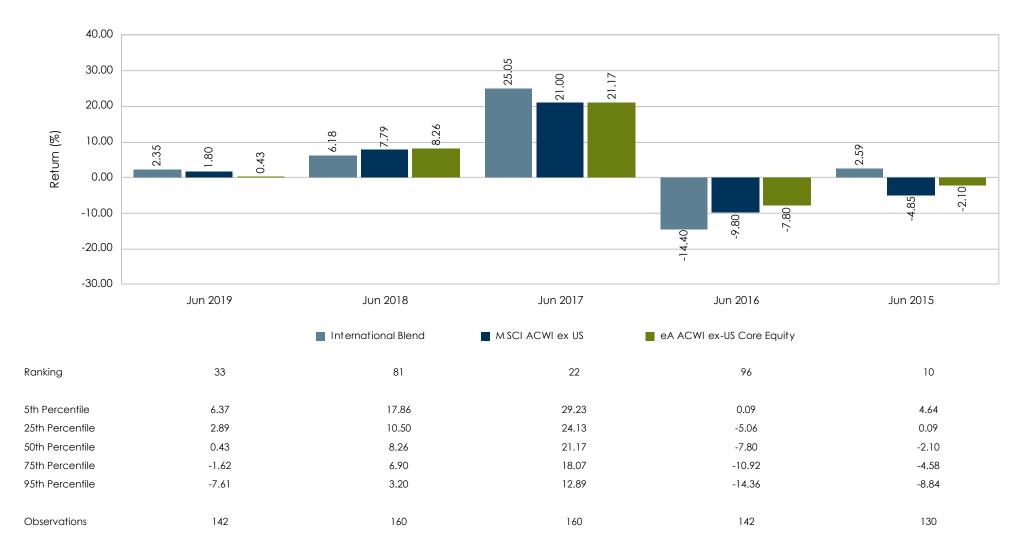
For the Periods Ending June 30, 2019



The rankings represent the portfolio's returns versus a peer universe. The rankings are on a scale of 1 to 100 with 1 being the best.

FMIvT International Equity Portfolio

For the One Year Periods Ending June



The rankings represent the portfolio's returns versus a peer universe. The rankings are on a scale of 1 to 100 with 1 being the best.