FMIvT Diversified Large Cap Equity Portfolio

For the Periods Ending June 30, 2023

Portfolio Description	Portfolio Information	
Strategy Large Cap US Equity	Minimum initial investment \$50,000	
Manager Janus/INTECH, Hotchkis & Wiley, & Atlanta Capital	Minimum subsequent investments \$5,000	
Vehicle Non-Mutual Commingled	Minimum redemption \$5,000	
Benchmark Russell 1000	 The Portfolio is open once a month, on the first business day following the Portfolio Valuation date, to accept Member contributions or redemptions. 	
Performance Inception Date October 2017		
Fees Manager Fee - 49 bps; Admin Fee - 14.5 bps	The Portfolio is valued on the last business day of the month.	
Total Expenses Approximately 65 bps	 The Administrator must have advance written notification of Member contributions or redemptions. 	

Portfolio Objectives and Constraints	Dollar Growth Summary (\$000s)		
Invests in large cap US stocks that are diversified by industry and sector.			
 Outperform the Russell 1000 over a complete market cycle (usually 3 to 5 years). 		FYTD	1 Year
	Beginning Market Value	218,802	228,044
	Net Additions	-21,491	-19,871
Rank above median in a relevant peer group universe.	Return on Investment	49,739	38,877
 Stock values fluctuate in response to the activities of individual companies, 	Ending Market Value	247,050	247,050
the general market and economic conditions. Shares of the Portfolio are			
neither insured nor guaranteed by any US Government agency, including the			

FDIC.

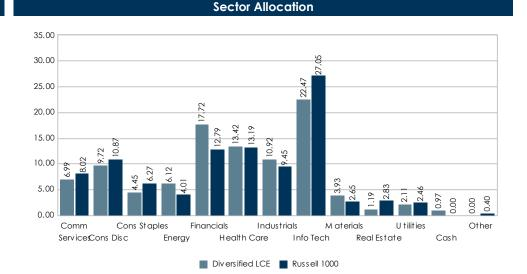
Name

FMIvT Diversified Large Cap Equity Portfolio

Manager Allocation Characteristics Market Allocation 700.00 Value (\$000s) (%) 585.71 600.00 **Total Diversified LCE** 247,050 100.00 Intech US Broad Equity Plus Fund 139,643 56.52 500.00 33 22.27 Hotchkis & Wiley Diversified Value 55,028 373. 400.00 Atlanta Capital High Quality Growth 52,379 21.20 300.00 200.00 100.00 35.23 12.33 17.07 21.36 9.14 4.06 .45 .46 0.00 Wtd Avg Mkt Cap Med Mkt Cap P/E (1 Yr Trailing) P/B Dividend Yield (\$Bil) (\$Bil)

For the Periods Ending June 30, 2023

Diversified LCE Russell 1000

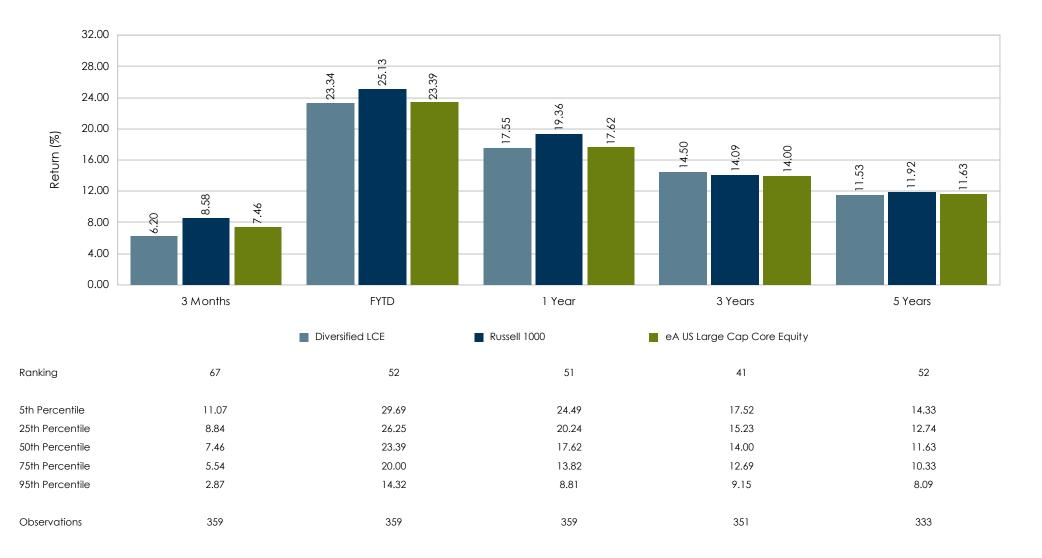


	FYTD	1 Year
Beginning Market Value	218,802	228,044
Net Additions	-21,491	-19,871
Return on Investment	49,739	38,877
Ending Market Value	247,050	247,050

Dollar Growth Summary (\$000s)

FMIvT Diversified Large Cap Equity Portfolio

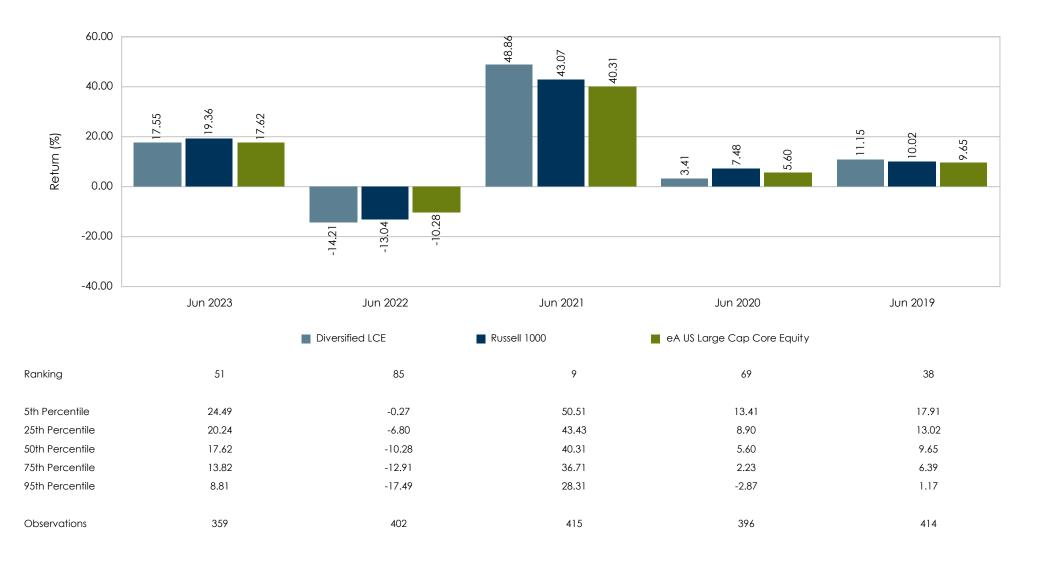
For the Periods Ending June 30, 2023



The rankings represent the portfolio's returns versus a peer universe. The rankings are on a scale of 1 to 100 with 1 being the best.

FMIvT Diversified Large Cap Equity Portfolio

For the One Year Periods Ending June



The rankings represent the portfolio's returns versus a peer universe. The rankings are on a scale of 1 to 100 with 1 being the best.