For the Periods Ending December 31, 2022

Portfolio Description

- Strategy Core Plus Fixed Income
- Manager Amundi Pioneer Institutional Investment
- Vehicle Non-Mutual Commingled
- Benchmark Barclays Multiverse
- Performance Inception Date April 2014
- Fees Manager Fee 69 bps; Admin Fee 14.5 bps
- **Total Expenses** Approximately 87 bps

Portfolio Information

- Minimum initial investment \$50,000
- Minimum subsequent investments \$5,000
- Minimum redemption \$5,000
- The Portfolio is open once a month, on the first business day following a
 Portfolio Valuation date, to accept Member contributions or redemptions.
- The Portfolio is valued on the last business day of the month.
- The Administrator must have advance written notification of Member contributions or redemptions.

Portfolio Objectives and Constraints

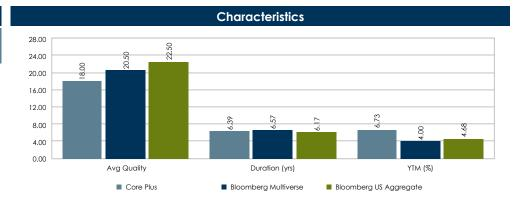
- Invests in a broad spectrum of fixed and floating rate debt securities that are diversified by credit quality, geography and duration.
- Outperform the Bloomberg Multiverse over a complete market cycle (usually 3 to 5 years).
- Rank above median in a relevant peer group universe.
- The Portfolio is subject to interest rate, credit and liquidity risk, which may cause a loss of prinicpal. Neither the Fund nor its yield is guaranteed by the US Government.

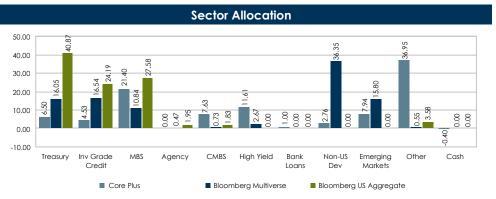
Dollar Growth Summary (\$000s)

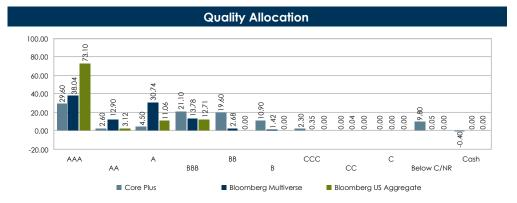
	FYTD	1 Year
Beginning Market Value	132,791	164,060
Net Additions	-309	-10,364
Return on Investment	2,248	-18,965
Ending Market Value	134,731	134,731

For the Periods Ending December 31, 2022

Manager Allocation			
Name	Market Value (\$000s)	Allocation (%)	
Total Core Plus	134,731	100.00	
Amundi MSFI Fund	134,731	100.00	

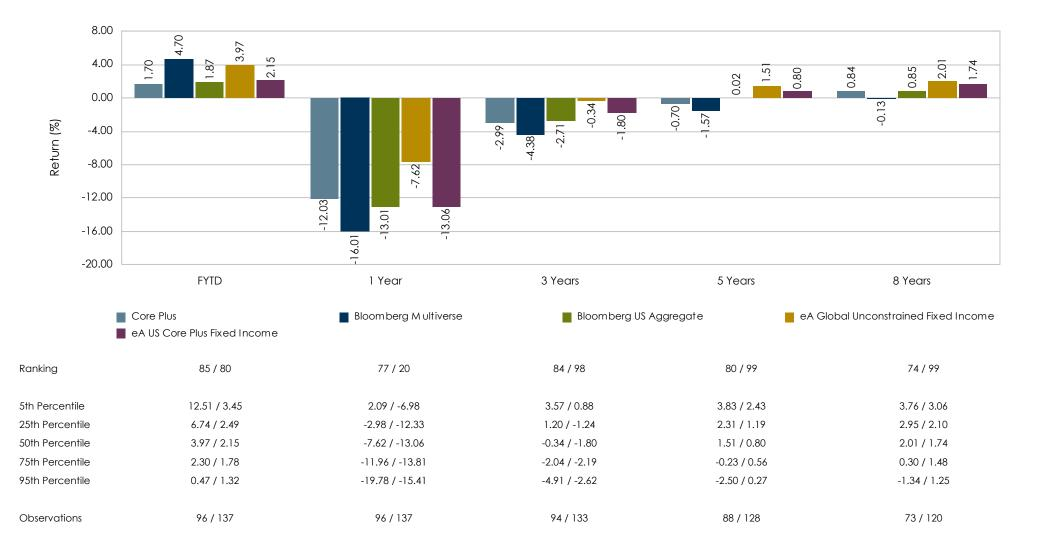






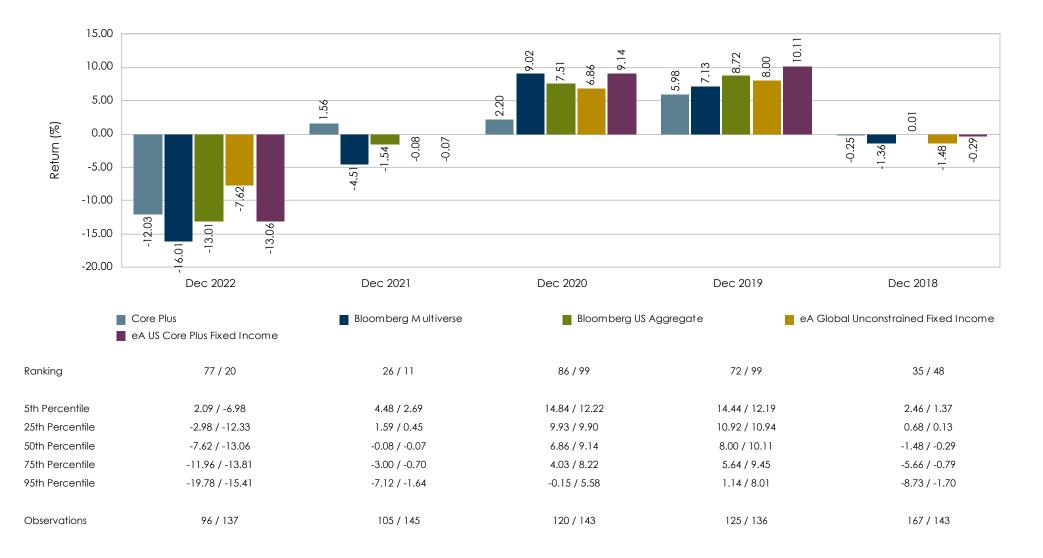
The Other sector consists of ABS, CMO, Convertibles, Municipals, Private Placements/144As and TIPS.

For the Periods Ending December 31, 2022



The rankings represent the portfolio's returns versus a peer universe. The rankings are on a scale of 1 to 100 with 1 being the best.

For the One Year Periods Ending December



The rankings represent the portfolio's returns versus a peer universe. The rankings are on a scale of 1 to 100 with 1 being the best.