For the Periods Ending December 31, 2020

Portfolio Description

- Strategy Core Plus Fixed Income
- Manager Franklin Resources, Inc & Amundi Pioneer Institutional Investment
- Vehicle Non-Mutual Commingled
- Benchmark Barclays Multiverse
- Performance Inception Date April 2014
- Fees Manager Fee 69 bps; Admin Fee 14.5 bps
- **Total Expenses** Approximately 87 bps

Portfolio Information

- Minimum initial investment \$50,000
- Minimum subsequent investments \$5,000
- Minimum redemption \$5,000
- The Portfolio is open once a month, on the first business day following a
 Portfolio Valuation date, to accept Member contributions or redemptions.
- The Portfolio is valued on the last business day of the month.
- The Administrator must have advance written notification of Member contributions or redemptions.

Portfolio Objectives and Constraints

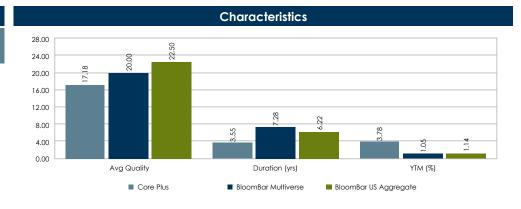
- Invests in a broad spectrum of fixed and floating rate debt securities that are diversified by credit quality, geography and duration.
- Outperform the BloomBar Multiverse over a complete market cycle (usually 3 to 5 years).
- Rank above median in a relevant peer group universe.
- The Portfolio is subject to interest rate, credit and liquidity risk, which may cause a loss of prinicpal. Neither the Fund nor its yield is guaranteed by the US Government.

Dollar Growth Summary (\$000s)

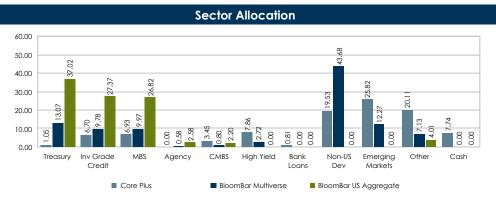
	FYTD	1 Year
Beginning Market Value	131,153	131,542
Net Additions	5,007	6,103
Return on Investment	4,529	3,044
Ending Market Value	140,690	140,690

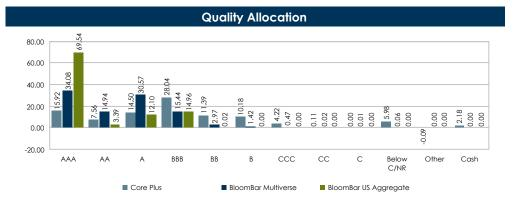
For the Periods Ending December 31, 2020

Manager Allocation			
Name	Market Value (\$000s)	Allocation (%)	
Total Core Plus	140,690	100.00	
Amundi Pioneer MSFI Fund	76,864	54.63	
Franklin Templeton GMSP Fund	63,826	45.37	



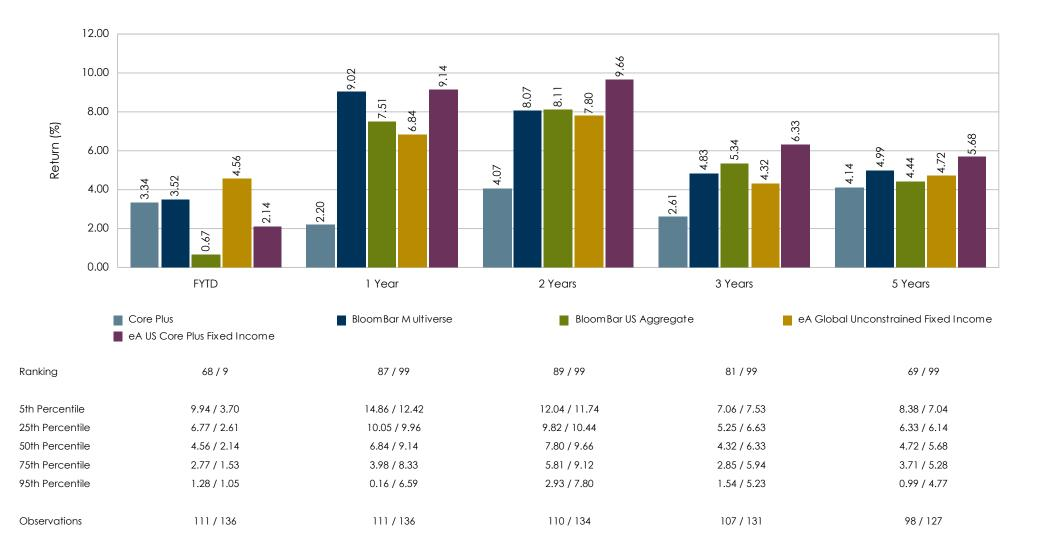
Dollar Growth Summary (\$000s)			
	rvin.	1 V	
Beginning Market Value	FYTD 131,153	1 Year 131,542	
Net Additions	•	·	
	5,007	6,103	
Return on Investment	4,529	3,044	
Ending Market Value	140,690	140,690	





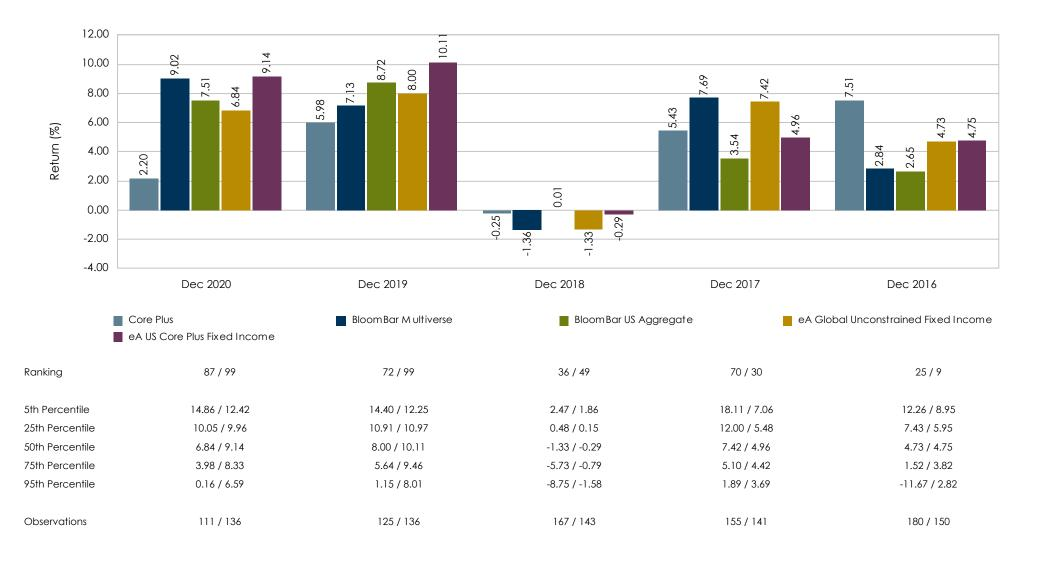
The Other sector consists of ABS, CMO, Convertibles, Municipals, Private Placements/144As and TIPS.

For the Periods Ending December 31, 2020



The rankings represent the portfolio's returns versus a peer universe. The rankings are on a scale of 1 to 100 with 1 being the best.

For the One Year Periods Ending December



The rankings represent the portfolio's returns versus a peer universe. The rankings are on a scale of 1 to 100 with 1 being the best.