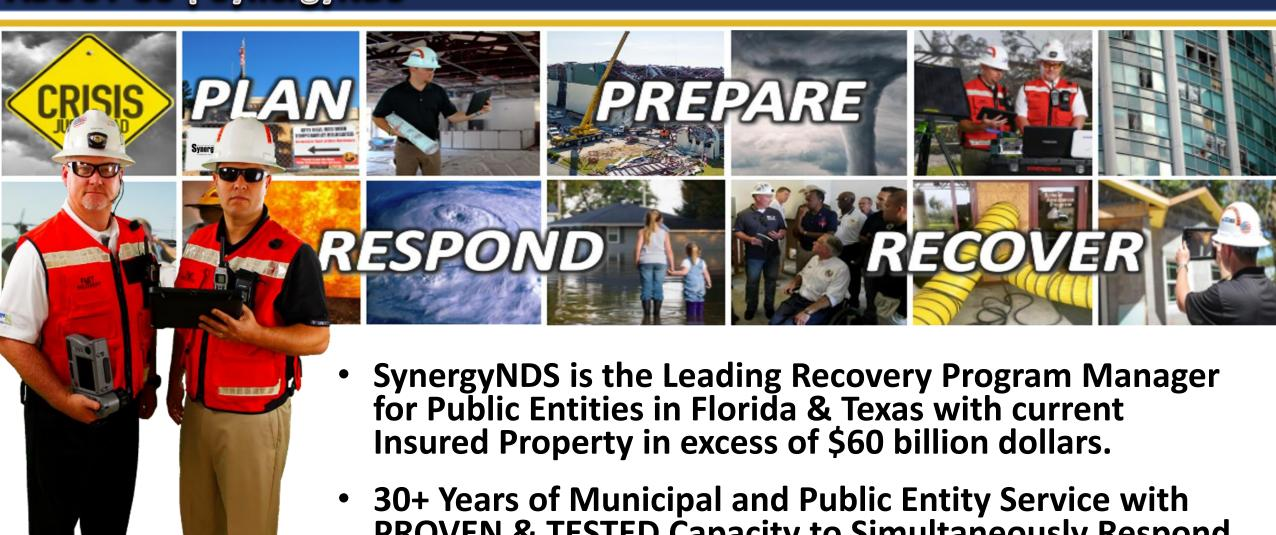
2023 FLC Insurance Summit **Disaster Preparation** Recovery: Are You and Your Organization
Prepared for a Major
Hurricane?



ABOUT US | SynergyNDS



 30+ Years of Municipal and Public Entity Service with <u>PROVEN & TESTED</u> Capacity to Simultaneously Respond to Multiple Catastrophic Events.

1. BEFORE THE LOSS

- ☐ Know Your Risk
- ☐ Understand Insurance Coverage
- Update the COOP & Plan to Recover
- ☐ State/Federal Grants & Consultants

2. DURING THE LOSS

- ☐ Activate the PLAN
- Adjust Response Based on the Event
- ☐ Communication (Internal/External)

3. AFTER THE LOSS

- ☐ Assessment of Property Damage
- ☐ Claim Process & Reporting 101
- ☐ Recovery Rules of the Road
- ☐ FEMA-OLOGY



BFF CSE

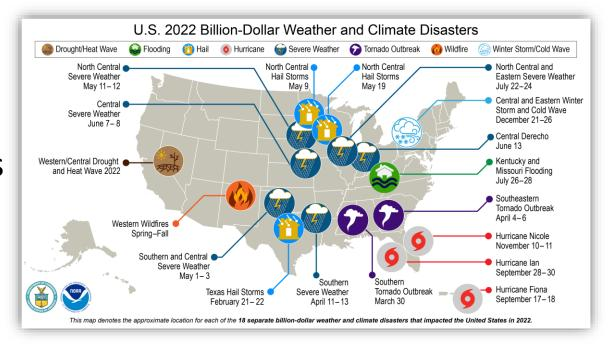
- ☐ Know Your Risk
- Understand Insurance Coverage
- Develop & Update the PLAN (Plan to Recover)
- ☐ State/Federal Grants & Consultants



MAYHEM & HAZARDS HAVE BEEN AROUND SINCE THE START OF TIME

Hazards for Risk Come in Many Different Shapes & Sizes...

- Happen with Little or No Warning
- Go on Around Us Each & Every Day
- Influenced by Geographical Conditions
- Dictated by Climate & Weather
- Caused by People or Accidents
- Extraordinary Phenomenon



What Hazard Examples Pose a REAL RISK for Your Organization &/or Departments... Specific to Your Scheduled Property?

Different Types of Hazards or Potential Loss Can Impact Each of Our Organizations Differently...

RISK		HAZARD	EDECHENCY	PROBABILITY	MAGNITUDE			OVERALL		
	RATING		HAZAKU	FREQUENCY	PROBABILITY	Injuries/Death	Infrastructure	Environment	VULNERABILITY	
١	1		Flood	Very Likely	Very Likely	High	High	High	HIGH	
	FREQ	UENCY	2	Named Storm	Very Likely	Very Likely	High	High	High	HIGH
ı	Very Likely	Annual	3	Cyber Incident	Very Likely	Very Likely	Low	Medium	Low	HIGH
ı	Likely	Every 5-10 Yr	s 4	Severe Wind or Hail	Very Likely	Very Likely	High	Medium	Low	HIGH
ı	Not Likely	50-100 Yrs	5	Transportation Incident	Very Likely	Very Likely	High	Medium	Medium	HIGH
ı			6	Terrorism	Likely	Likely	High	High	Medium	HIGH
ı	PROB	ABILITY	7	Hazardous Material Event	Very Likely	Very Likely	Medium	Medium	Medium	MEDIUM
ı	Very Likely	Annual	8	Wildfire	Likely	Likely	Medium	Medium	High	MEDIUM
ı			9	Geological	Likely	Likely	High	Medium	Low	MEDIUM
l	Likely	Every 5-10 Yr	10	Winter Storm & Freeze	Likely	Likely	Medium	Medium	Medium	MEDIUM
	Not Likely	50-100 Yrs	11	Civil Disturbance Incident	Likely	Likely	Medium	Medium	Low	MEDIUM
-			12	Biological Incident	Likely	Likely	High	Low	Low	MEDIUM
			13	Space Weather Events	Likely	Likely	Medium	Medium	Low	MEDIUM
			14	Radiological Incident	Not Likely	Not Likely	High	Medium	Medium	LOW
			15	Seismic Events	Not Likely	Not Likely	Low	Low	Low	LOW

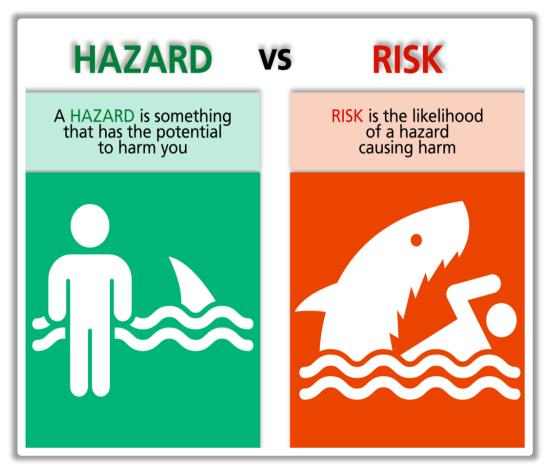
ARE WE READY FOR RISK ASSOCIATED WITH THIS HAZARD...

- ✓ Emergency Supplies & Protective Measures?
- ✓ Insurance Policy(s)?
- ✓ SAT Phone & Other Redundant Communication
- ✓ Pre-Storm Administrative Directives & Resolutions?
- ✓ Ride-Out Teams & EOC Assignments?
- ✓ IMRP Response Programs? (Ask your provider)
- ✓ Consultants?



KNOW THE DIFFERENCE BETWEEN HAZARD & RISK...

Without HAZARD, there is No RISK.

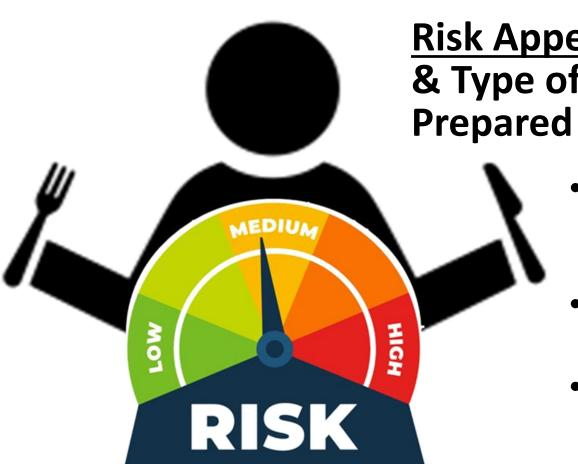


Avoidance of Loss or the ability to Minimize the Outcome simply comes down to the decision to Don't Swim or Swim VERY Fast!

- Identify HAZARDS as <u>STEP ONE</u> in Carrying Out a Risk Assessment to Infrastructure.
- The RISK is Assessed Based on the Severity of Damage (Harm) and the Likelihood/Frequency of the Damage Occurring.
- A RISK may be High or Low when taking into account These Two Factors.
 (especially the Time & Cost of Recovery)
- Some Types of HAZARDS are Difficult to Prevent, but their Impact can be Reduced through Effective Risk Assessment, Accurate Scheduling of Property to Value, Insurance Coverage & Planning.

IDENTIFYING RISK IS THE FIRST STEP OF PREPAREDNESS...

Identifying Your Exposure & Tolerance for Types of Hazards Provides Bottom-line Risk Guidance for Your Insurance Coverage Placement and COOP (Plan).



Risk Appetite Analysis is the Amount & Type of Risk that an Organization is Prepared to Pursue, Retain or Take.

- Determines the Likely Impact of those Hazards
 & Prioritizes Strategies to Lessen the Acceptable Impact (Exposure).
- Consult with Providers on what Coverages are Available to Help Protect Your Exposure to Risk.
- Build (Update) the PLAN Around those Findings.

SHARED RESPONSIBILITY | All Hands On Deck...



CALL-TO-ACTION

Not Just the Role of the Risk Manager &/or Financial Director.

- It Takes Each Department's Proactive Involvement.
- Communicate How Hazards/Risk Can Affect Your Department & Daily Operations.
- Know What Your Department Will Need to Both Safeguard & Recover from a Hazard.
- Hold Annual Internal Tabletop Exercises

Only then can we Start to Better Understand the Impact of Risk from Specific Hazards & Where the Money will come from to Support the Plan!

BFF CSE

- ☐ Know Your Risk
- Understand Insurance Coverage
- Develop & Update the PLAN (Plan to Recover)
- ☐ State & Federal Grants & Consultants



Understand the Different Coverage Providers & Levels of Participation After Different Loss Types.




Property & Casualty Coverage (Scheduled Locations/Assets)



Primary & Excess Flood Insurance (Special Flood Hazard Areas)



Citizens Windstorm Insurance Program (Coastal Zone)



FEMA Public
Assistance
(Only a Declared Event)

INSURANCE 101 | Relationship Built on Understanding & Trust...


Waiting Until Your Organization has Been Affected by an EVENT is too Late to Understand Coverage(s)



- Consult Your Coverage Provider(s). Have them detail their PLAN, Coverage Provisions and Claim Process.
- Define Your Needs & Expectations.
- Have Your Team Model Various Loss Scenarios to Better Understand Available Insurance Coverage and Anticipated Insurance Proceeds.
- Communicate & Understand Accountability is a Two-Way Street.

DON'T DEVELOP AN ADVERSARIAL RELATIONSHIP WITH YOUR COVERAGE PROVIDER

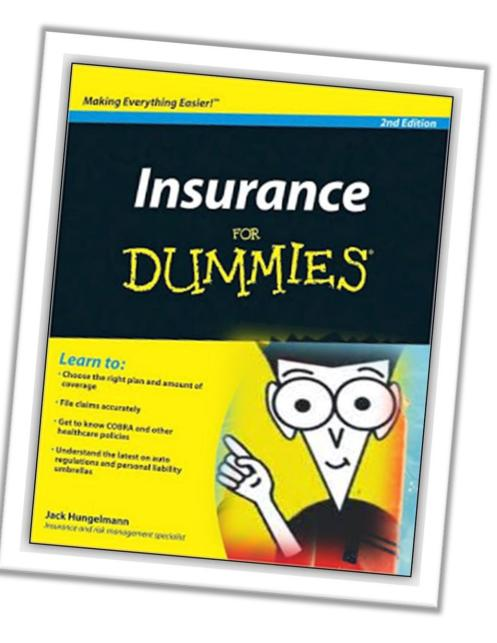
Multiple Providers = Maximum Confusion



Depend on Primary Providers to Support Your Coverage Review & Help Navigate Claim Notification with other Involved Providers.

- Different Lines of Coverage & Multiple Involved Providers can lead to Confusion, Frustration & Delayed Response.
- Its Important to Understand when Primary & Secondary Coverage Exists.
- Having an Open Dialogue Helps Facilitate Claim Interaction & Ensures a Thorough Coordinated Approach.

ARE YOU SINKING OR THINKING WITH INSURANCE?



Keeping It Simple With Insurance & These 5 Easy Steps...

- 1. Locate Your Coverage Binder or Policy Document & Read it!
- 2. Review w/ Internal Stakeholders
- 3. Get to Know Your Account Executive/CSR & Ask Questions.
- 4. Is Your Property Correctly Listed & Scheduled to Value.
- 5. Understand Basic Coverage & Special Endorsements that will Help Develop & Support Your Plan.

KNOW HOW COVERAGE SUPPORTS YOUR PROPERTY RISK...

FLORIDA MUNICIPAL INSURANCE TRUST PROPERTY, ALLIED LINES AND CRIME DECLARATIONS

I. DESIGNATED MEMBER

Agreement No.: FMIT #0885

II. GOVERNMENT DESCRIPTION

Municipalit

III. COVERAGE PERIOD

From October 1, 2018 to October 1, 2019 12:01 A.M. Standard Time at the address of the

Designated Member.

		10-	Basis	Type	Limit	Net Premium
٧.	Property and Allied	Coverages				
	Real Property*			\$25,000	\$97,472,536	Included
	Personal Property			\$25,000	\$5,304,067	Included
		Coinsurance:	Agreed Amount			
		Valuation Basis:	Replacement			
		Blanket**:	Cost			
		Inflation Guard:	No			
	Non-scheduled PITO	minument waste.	NO		\$500,000	Included
	Time Element	Sub-Limit			\$500,000	madded
	Business Income		Per Extension	so		la alcuda d
			Per Extension	\$0		Included
	Extra Expense	Maharilan Danis	Part Pa		** *** ***	
	Inland Marine	Valuation Basis:	Actual Cash Value	Per Schedule	\$2,390,356	Included
		Blanket:	Yes			Included
	Valuable Papers		Per Extension	\$0		Included
	Accounts Receivab	le	Per Extension	\$0		Included
	Crime					
	Inside The Premise	s:				
	Theft of Mone	y and Securities		\$1,000	\$100,000	Included
	Outside The Premis	ses:		\$1,000	\$100,000	Included
	Forgery or Alteratio	n		\$1,000	\$100,000	Included
	Computer and Funds Transfer Fraud			\$1,000	\$100,000	Included
	Bond					
	Enithful Dayformana	e Blanket Bond		\$1,000	\$100,000	Included
	Faithful Performance					

Know Your Insurance Coverage

- Blanket vs Specific Policy
- Deductible(s) Obligations
- Scheduled Limits (Co-Insurance Penalty)
- NFIP Policy, Requirements & Excess Insurance Coverage
- Claim Reporting Requirements
- Reimbursement Timelines
- Coverage Extensions
 (Business Interruption, Extra Expense)

BFF CSE

- ☐ Know Your Risk
- ☐ Understand Insurance Coverage
- □ Develop & Update the PLAN (Plan to Recover)
- ☐ State/Federal Grants & Consultants

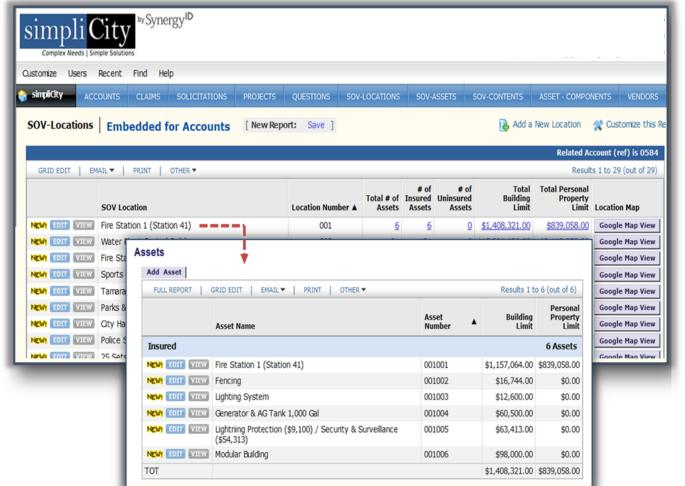


All too often, the RESOURCES or INFORMATION we needed the most...

were right in front of us all along!



Maintain Inventory of all Property/Assets in the Custody of Your Organization.



- Departments should be Required to Provide Updated Inventory List.
- Accurate Replacement Cost Valuation should be Reviewed & Adjusted on an Annual Basis.
- Decisions must be made for Placement of Coverage (or Self-Retained Exposure).
- Understand Potential "GAP" for Budgeting.
- List should include Additional COPE Data Specific to each Property.
- Overall Property Awareness (Usage Viability)

#3 | WHAT ARE YOUR CRITICAL ASSETS (Identify Needs)



The PLAN Must Prioritize Essential Functions & Back-Up Options for Each Department (Structure).



- Critical Buildings & Structures to Maintain Operations/Services.
- Purchase Approval & Contract Awards.
- Temp Power Generation & Support.
- Redundant &/or Alternate Methods of Communication.
- Alternate Workspace &/or Location.
- Temporary Rental Structures & Equip.
- Security & Protective Measures.
- Office/Personnel Pack-Out & Relocation.
- Notification & Posted Signage.

#3 | PUTTING IT ALL TOGETHER (Cliff Note Style)

COOP WORKSHEET BY BUILDING

BUILDING/LOCATION #	City Hall 001-001
DEPARTMENT	Administration
CRITICAL ASSET (1-5)	1 = Essential
FLOOD ZONE	SFHA AE

2	SI	IJ	R	Δ

SCHEDULED VALUE: Building	\$1,500,000.00		
INSURANCE: Property & Casualty	FMIT		
INSURANCE: Flood Primary/Limits	NFIP \$500k		
INS DEDUCTIBLE: P&C	\$500.00		
INS DEDUCTIBLE: Flood (Primary)	\$1,250.00		

COVERAGE

EXTRA EXPENSE (Annually)	\$1,000,000.00		
ORDINANCE & LAW	25% Limits of Total Damage		
VALUABLE PAPER (Per Occurance)	\$500,000.00		
PDMC (Per Occurance)	\$500,000.00		

RISK ANALYSIS

WINDSTORM: Named Storm	High/Severe
WINDSTORM: Tornado	Moderate/Severe
WINDSTORM: Hail	High/Low
WINDSTORM: Winter/Ice	Low/Moderate
FLOOD WATERS	High/Significant

TEAM LEAD & SUPPORT

TEAM LEAD: Coordinator	Person 1
SUPPORT: HR/Risk Management	Person 3

DAMAGE ASSESSMENT (Workflow Description)

:al

Public Works responsible to coordinate initial damage assessment once all clear is given by Fire Chief. PW to roll-up reporting to EOC. PW to utilize
Ride-Out Personnel provided by SynergyNDS to perform Assessments on Insured Buildings/Structures as part of FMIT offered TurnKey Recovery
Program. Field Reports will be distributed to City Leadership/Departments immediately upon completion. Field Reports are also provided
automatically to FMIT Claims Department as part of initial claim notification. FMIT Claim Rep will followup with designated City Contact on
Coverage & applicable Next Actions.

LOGISTICS FOR OPERATIONAL RESUMPTION

PW to coordinate fuel top-off and additional deliveries direct with Vendor for Stand-Bye Generator. Fire Chief has sat-phone to communicate with external groups if cell service is disrupted. Police Chief will communicate with Verizon for COW System if needed and available. IT will have BGAN Terminal Unit avail to support critical internet accessibility if connectivity is impacted. Community Center is Option 1 to stand-up essential City Hall functions for Public Accessibility if building sustains damages that would present a public health or saftey concern (as evaluated by Building Official). SynergyNDS to provide portable building solutions for setup at a locaton TBD if necessary. IT will self perform and coordinate with Vendors any temporary relocation of assets & hardware required for operational resumption (Internal or External Location). PIO will communicate to Public, if necessary, any changes to City Hall Operations &/or Operating Hours.

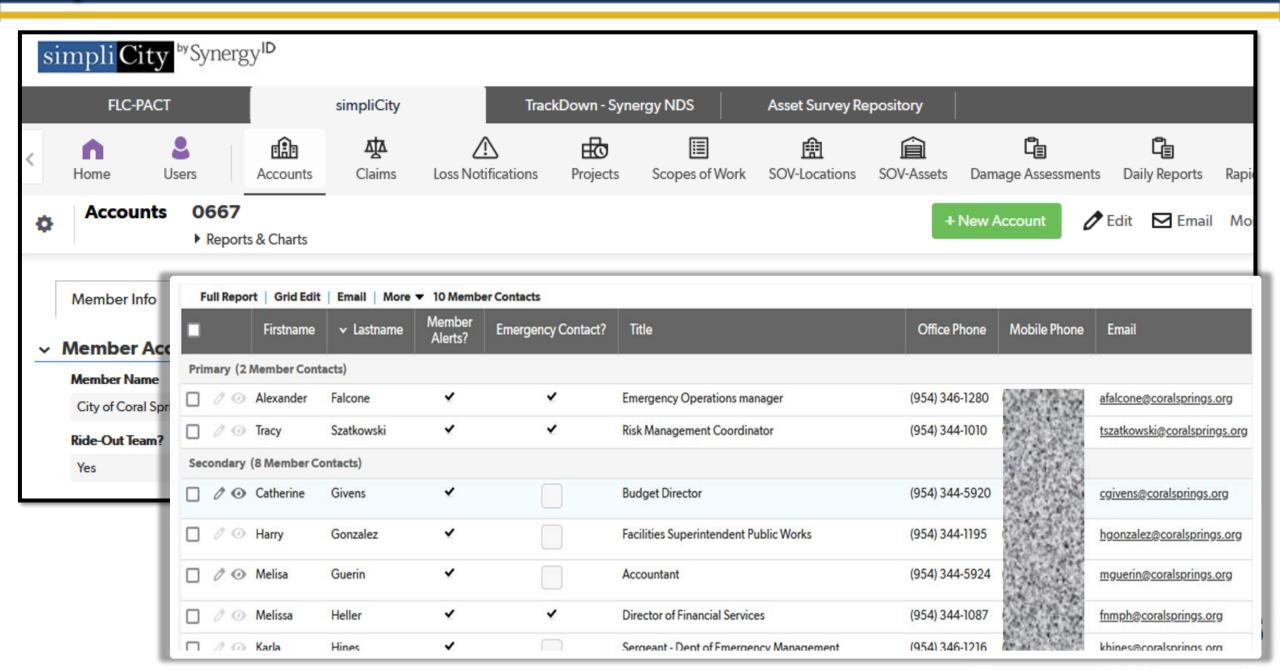
EMERGENCY RESPONSE & STABILIZATION DIRECTIVES

PW & Building Official will coordinate with SynergyNDS under the approved FMIT offered TurnKey Recovery Program for all services that are scheduled for FMIT Coverage and will be paid direct by the Risk Pool. All services otherwise not part of an approved FMIT Coverage Form will need to follow current Citywide procurement process managed through Purchasing Department. City Manager to engage FMIT TurnKey Recovery Program Election Form once services provided by SynergyNDS are approved by FMIT for applicable coverage application.

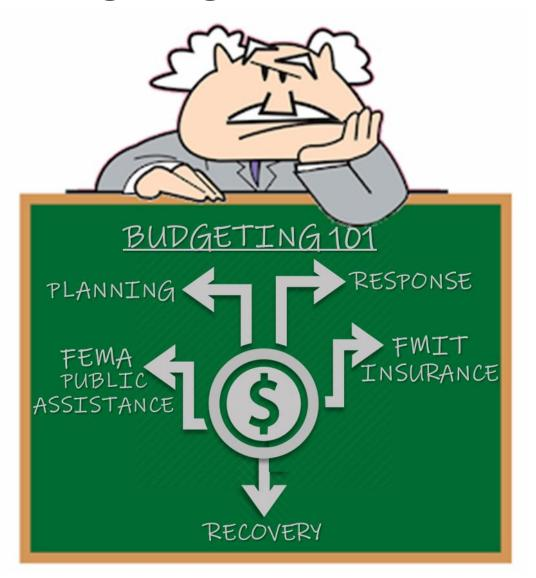
OTHER NOTES

City Hall has had a previous hail loss claim with FMIT and handled under Member Direct.

#4 | ESTABLISH EMERGENCY CONTACTS & PERSONNEL LEADS




Budgeting for the COST to Address Risk in Your Plan:



- Insurance Deductibles
- Co-Insurance Penalties (specified policies)
- Costs Associated with Uncovered Claims
- Extra Expense & Business Interruption
- Upfront Recovery Costs &/or Vendor Retainer Fees
- Additional Payroll Expense
- 3rd Party Consultant Fees
- FEMA Cost Share Amounts

Identify Operational Needs for Your Departments & Property Prior to an Incident.



- ✓ Power Generation & Fuel
- ✓ Redundant &/or Alternate Communication Platforms
- ✓ Debris Removal Contractors
- ✓ Security Services & Fencing
- ✓ Emergency Demo & Restoration Contractors
- ✓ Temporary Roofing Systems & HVAC
- ✓ Portable Bldgs & Equipment Rentals
- ✓ Packout & Relocation Services
- ✓ Professional Services Agreements (Inspectors, Engineers & Industrial Hygienist)

BFF CosE

- ☐ Know Your Risk
- ☐ Understand Insurance Coverage
- Develop & Update the PLAN (Plan to Recover)
- State/Federal Grants & Consultants



Funding though FDEM and FEMA May Be Available to Prevent, Prepare, Protect, Respond and Recover From Disasters...

Florida Department of Emergency Management (FDEM)

- Emergency Management Performance Grant (EMPG)
- Emergency Management Preparedness and Assistance Grant (EMPA)

www.floridadisaster.org/dem/preparedness/grants-unit/

Federal Emergency Management Agency (FEMA)

- Building Resilient Infrastructure and Communities (BRIC)
- Hazard Mitigation Assistance Program (HMGP)
- Flood Mitigation Assistance (FMA) NFIP-Insured Properties Only

www.fema.gov/grants/mitigation

Establish Pre-Disaster Contracts With Consultants Well In Advance of a Named Storm Event...

- FEMA Public Assistance Consultants
- Debris Management Contractors
- Debris Monitors

- Consultants Can Exceed FEMA DAC Reimbursement That Can Contribute to Out-of-Pocket Expense
- Request Indemnification for Paid Proceeds vs Actual Grant Monies Received
- Maintain Strong Control and Oversight

DHRING!

- Activate the PLAN
- Adjust Response as Dictated by the Situation
- ☐ Prepare to Hit the Ground Running
- ☐ Communication (Internal/External)



WHEN NORMAL TURNS CHAOTIC...



The PLAN will be Counted On to Provide Guidance Necessary to Respond to the Hazard (Event) & Mitigate the Risk.

- Follow the PLAN.
- Have Situational Awareness
 Specific to Your Property & Assets.
- Communicate & Stay-in-Touch with Personnel & Stakeholders.
- Safety of Your Personnel Takes Precedent Over the Plan.
- Ensure Proper Supplies & Equipment are ready to go to Ride-Out the Hazard.
- Document Activities
 & Costs.

TRACK THE DEVELOPMENT OF THE HAZARD (Status)



FMIT Alert Level 3:

Reported Severe Weather Impacted Portions of The Panhandle This Morn Heavy Thunderstorms With 70+ MPH Wind Gusts.

This Line of Severe Thunderstorms Continues to Move East Across Pany Tonight Through Tomorrow.

Currently, The Largest Threats Are Heavy Rains, Damaging Winds, Ha Isolated Tornadoes.

» members of the Florida Municipal Insurance Trust (FMIT) as part of their industry-leading proper as provide strategic and tactical information with regard to FMIT response activity in the event of a diseaser, by you do not wish to receive this h

To Report Damages To You Call 844-FMIT-CAT (844-3) to contact the FMIT Claims Cente

FMIT Member:

3:00 PM CDT, Saturday April 10, 2021

FMIT Discussion:

- Reported severe weather impacted portions of the Panhandle this mo 70+ MPH wind gusts.
- Damages to buildings & structures have been confirmed in both Ba

Damage Reporting Options:

- Call 844-FMIT-CAT (844-364-8228) to report any losses to your insured property and activate the FMIT Turnkey Recovery program for immediate response to any property losses you may have incurred. Also:
- Go online: http://insurance.flcities.com and login to your account and submit your loss notice(s). FMIT and Synergy are County Emergency Managers List - For additional contact information about your county, please <u>Click Here.</u>
- In order to assist us further, we have provided a simple way to let us know if you have damages to your property.
- If you have damages and have not yet received assistance on behalf of FMIT, please click the button below. Someon

I HAVE DAMAGES TO REPORT

Latest from the National Weather Service

- "..SIGNIFICANT WEATHER ADVISORY
- * At 245 PM EDT, National Weather Service meteorologists were tracking strong thunderstorms along a line extending from near Cogdell to near Mcalpin. Movement was east at 35 mph.
- * Small hail and winds in excess of 45 mph possible with these

Storm Imagery (Courtesy https://weather.com/



Post Event Safety:

Please Ensure That Recovery Operations Are Undertaken Safely. Click Here to download an Overview of Post Event

CLICK HERE TO SUBSCRIBE FOR FMIT ALERTS

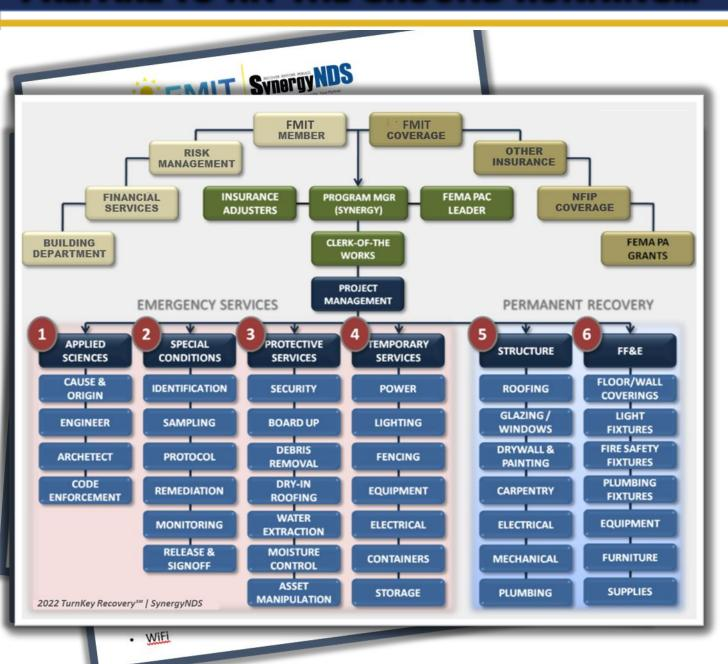
- Hazards & Ensuing Risk are Fluid.
- Monitor Status & Changing Conditions.
- Take Advantage of Different Sourcing Updates & Notifications.
- Information from Trusted Sources are Invaluable to **Supporting Real-Time Decision** Making.

Every Hazard Will Have its Own Unique Set of Circumstances & RISK on how it can Impact Your Organization.



- Trust the Plan (Discipline)
- Plan to Adjust Given what the Situation Calls For.
- Expect the Landscape to Change & Present Challenges Not Necessary Outlined in the Plan.
- Monitor/React to how the Hazard is Impacting Your Property & Assets (if safe to do so).
- Understand the Needs of Your Personnel.
- Collaborate and Reach-Out to Other Organizations or Stakeholders for Support.
- TEAM-Work (Together Everyone Achieves Mitigation)

PREPARE TO HIT THE GROUND RUNNING...



- Review Safety & Procedural Check Lists.
- Have Go-Kits Ready for Distribution to Field Personnel.
- Assemble Handouts & Printed Materials in Support of Responding to the Hazard.
- Prep Organizational Charts
 & Workflow Documents
 to Help Provide Overall
 Guidance.

COMMUNICATION (Internal/External)...



- Response & Recovery starts with Effective Communication.
- Include all Stakeholders and Involved Parties (ie: FMIT).
- Public Information Officer (PIO) should Lead the Narrative with all Public Information Release(s).
- Craft a Narrative that is On-Point, Influences Public Opinion/Call to Action & Conveys Your Organization's Ability to Successfully Address the Hazard.

AFTER The Loss

- ☐ Health & Safety of Your Personnel
- Assessment of Scheduled Property Damage
- ☐ Claim Process & Reporting 101



AFTER THE ALL-CLEAR IS GIVEN...

PROTECT Your Personnel & Volunteers. They are Your

Most Valuable Resource!



Coverage Providers may have additional postloss prevention resources available!

- Safeguarding Personnel During Activities
 & Recovery Operations Should Be the
 #1 Priority.
- Recognize that Most Post-Hazard Activities may be Very Different from their Daily Duties/Assignments.
- Unfamiliar Tasks can Potentially Expose additional RISK to your Team(s).
- Prepare to Provide Training & Instructions for Recovery Activities and Use of Equipment.
- Enforce Proper Attire, PPE & Hydration.
- Check-Up & Communicate throughout the WorkDay.

CALL TO ACTION... WORK THE PLAN SPECIFIC TO YOUR PROPERTY

Post Catastrophic Event or Flood Response Checklist

In an effort to minimize damage as a result of flooding or catastrophic events, preventative actions should be considered as soon as conditions allow. The following are examples of mitigation efforts members may take to reduce and/or control the extent of losses. Employee safety should be a priority during these efforts and the member must remain cognizant that personnel may be asked to perform tasks where they are unfamiliar to the hazards. The list is not intended to be all inclusive, but should be used as a guide for initial response.

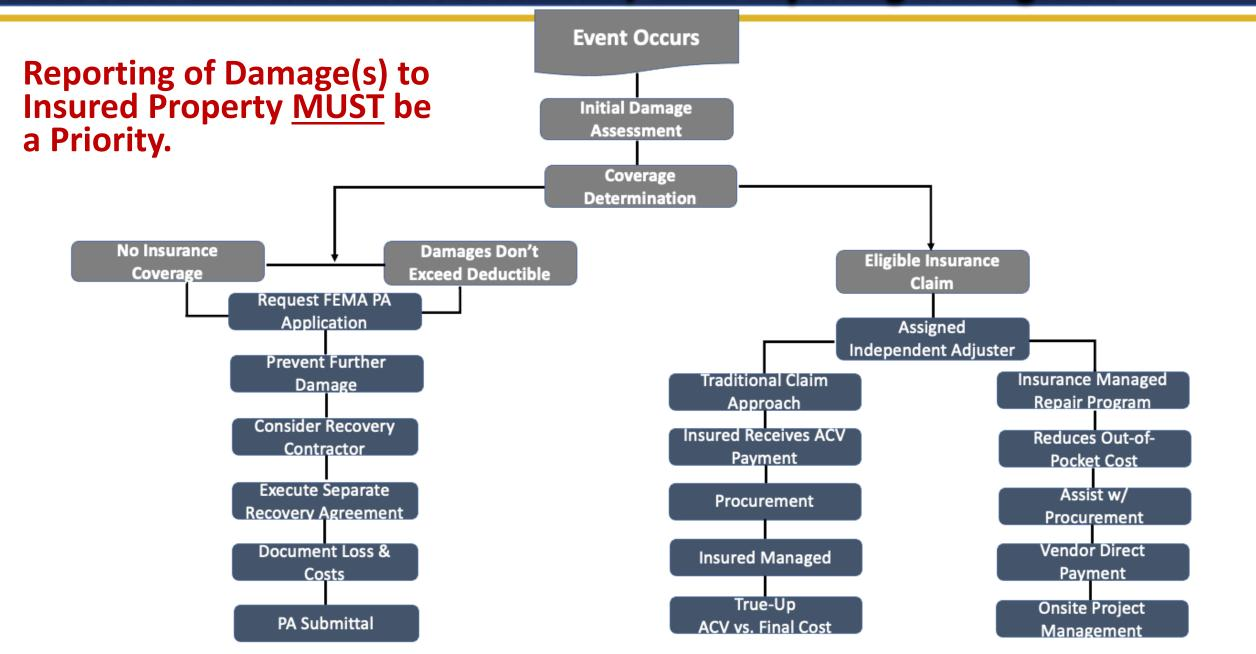
he h	zards. The list is not intended to be a	
	and the second s	ı
	Secure the site to prevent unauthorized entry. Organize and prepare emergency crews for salvage and initial cleaning operations. Make sure organize and prepare emergency crews for salvage and initial cleaning operations. Make sure organize and prepare emergency crews for salvage and initial cleaning operations. Make sure organized them. Organize and prepare emergency crews for salvage and initial cleaning operations. Make sure organized them.	۱
	Organize and prepared with an orientation that addresses are provided with an orientation that addresses	١
	Organize and prepare emergency crews for salvage and made and exposures that may be employees are provided with an orientation that addresses hazards and exposures that may employees are provided with an orientation that addresses hazards and exposures that may employee are provided. Necessary personal protective equipment and proper tools/equipment should also be provided. Perform an immediate damage assessment of each structure to ensure the structure is safe to be exposured.	ı
_	immediate damage assessment of each of the	١
L	entered.	П
	Perform an infinediate damage entered. Clear debris from storm drains, floor and/or roof drains that may impede drainage from an impacted	
[Clear debris from storm distance, and the clear debris from should be	
	Clear debris from storm decay, area. Identify and "mark" any structures that are in danger of collapse. Process for "marking" should be assistant.	
	Identify and "mark" any structures that are in all and in all are	
	Consistent.	
	consistent. Ensure utilities are intact and do not create a hazard for crews entering the structure.	
	☐ Ensure duffices and exposed insulators before restarting manner	
	□ Ensure utilities are intact and do not create a hazard for create states. □ Visually assess any open bus bars, conductors, and exposed insulators before restarting main electrical distribution systems.	
	distribution systems.	
	 Visually assess any open and distribution systems. Separate damaged materials from undamaged materials so moisture does not create additional 	
	damage.	
	damage. Cover or protect material that may be damaged from further exposure.	
	Cover or protect material unit may	
	and day out floors to prevent more.	
	 Remove carpet and dry out needs by Assess temporary and permanent repairs to roofs to prevent further damage. Personnel accessing roofs Assess temporary and permanent repairs to roofs to prevent further damage. Personnel accessing roofs Assess temporary and permanent repairs to roofs to prevent further damage. Personnel accessing roofs Assess temporary and permanent repairs to roofs to prevent further damage. Personnel accessing roofs Assess temporary and permanent repairs to roofs to prevent further damage. Personnel accessing roofs Assess temporary and permanent repairs to roofs to prevent further damage. Personnel accessing roofs 	е
	Assess temporary and permanent repairs potential fall hazards. Tivicing a respect of against potential fall hazards.	
	Silouid be proper related to telliporary reserved	
	□ Provide equipment such as wet vacuums to clean and dry out wet areas.	
	Provide equipment such as well vacuums to an appropriate and for equipment rentals	
П	set expanses including receipts for material/supply purchases	
	 Provide equipment such as wet vacuums to clean and dry out and an equipment such as wet vacuums to clean and dry out and for equipment rentals. Keep track of all expenses, including receipts for material/supply purchases and for equipment rentals and/or overtime hours worked by employees repairing property. 	
	and/of oversities	
	☐ Take photos of damaged property.	
	☐ Take photos of damaged property, such as carpet pieces. ☐ Keep small sample of damaged property, such as carpet pieces.	
	☐ Keep small sample of damages part	
	Safeguard and protect important documents.	
	 Safeguard and protect important documents. Remove perishable foods from refrigerators unless facility has backup power (generator). 	
	Remove perishable toods from rongs	

MINIMIZE SECONDARY DAMAGES (COSTS)

Focus Immediate Efforts on Assessments & Stabilization of Property to Protect Public Health & Safety (& Property).

- Do Not Enter Buildings or Stand Near Structures that do not appear Structurally Safe or Pose a Possible Environmental Risk.
- Conduct Damage Assessments on all Your Property (with Photos).
- Determine Condition of Property & Functionality for Next Actions.
- Provide Timely Reporting to all Stakeholders (ie: Coverage Providers).

RECOVERY CRITICAL PATH: Assessment, Claim Reporting & Mitigation



AFIGSS

- ☐ Recovery Rules of the Road
- ☐ FEMA-ology 101



RECOVERY | Rules of the Road

- Act Swiftly but be Cautious of Going too Fast Recovery Funding can be Jeopardized
- Ensure ALL Procurement Guidelines are Being Followed (exception of Emergency Protective Measures)
- Hire Licensed Contractors Beware of "Storm Chasers"



- Document ALL Activities and Costs
- Take Advantage of Hazard
 Mitigation Where Applicable
 (FEMA HMGP)
- Remain Flexible & Exercise
 Patience It's a Marathon, not a
 Sprint

AFTE LOSS

- ☐ Recovery Rules of the Road
- ☐ FEMA-ology 101



FEMA 101: Funding of Last Resort

After a Declared Event, Public Entities may Qualify for FEMA Funding to Assist with their Recovery Effort.

- Title 44 of the Code of Federal Regulations (44 CFR) sets forth the Administrative Requirements, Policies and Procedures that Govern the FEMA PA Program
- Each Declared Event can have its own Unique set of Circumstances that can Affect Conditions of Eligibility
- Insurance is the Primary Source of Funding (NOT FEMA) on Scheduled Property Damaged by a Covered Peril
- Applicant should Adhere & Make Decisions Based on their Own Recovery Procedures & COOP Plans, regardless of whether 3rd Party Funding (Insurance or FEMA) is Available
- FEMA can <u>Giveth & Taketh</u> based on Final CloseOut Audits (Deobligations)

SYNGPULD.

Your Resource. Your Advocate. Your Partner.

That all Hes!

SynergyNDS | www.synergynds.com



COOP Worksheet by Building