For the Periods Ending March 31, 2017

#### **Portfolio Description**

- Strategy International Equity
- Manager Investec (as of October 2014)
- Vehicle Non-Mutual Commingled
- Benchmark MSCI ACWI ex US
- Performance Inception Date June 2005 (Manager changes April 2011 & October 2014)
- Fees Manager Fee 40 bps; Admin Fee 14.5 bps
- **Total Expenses** Approximately 60 bps

#### **Portfolio Information**

- Minimum initial investment \$50,000
- Minimum subsequent investments \$5,000
- Minimum redemption \$5,000
- The Portfolio is open once a month, on the first business day following the Portfolio Valuation date, to accept Member contributions or redemptions.
- The Portfolio is valued on the last business day of the month.
- The Administrator must have advance written notification of Member contributions or redemptions.

#### **Portfolio Objectives and Constraints**

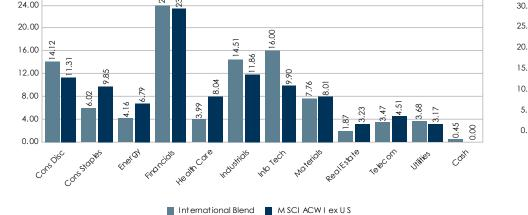
- Invests in developed markets outside the US. Maintains approximately equal weightings to both growth and value securities through a systematic rebalancing process.
- Outperform the MSCI ACWI ex US over a complete market cycle (usually 3 to 5 years).
- Rank above median in a relevant peer group universe.
- Stock values fluctuate in response to the activities of individual companies, the general market and economic conditions. Investments in foreign securities generally pose greater risk than domestic securities.

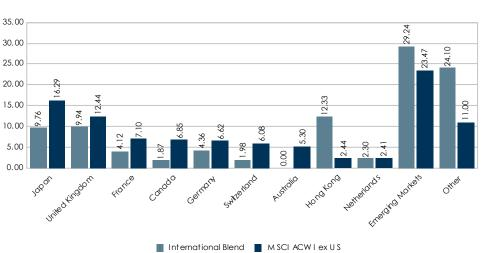
### Dollar Growth Summary (\$000s)

	FYTD	1 Year
Beginning Market Value	72,545	68,436
Net Additions	1,849	2,653
Return on Investment	4,692	7,996
Ending Market Value	79,085	79,085

For the Periods Ending March 31, 2017

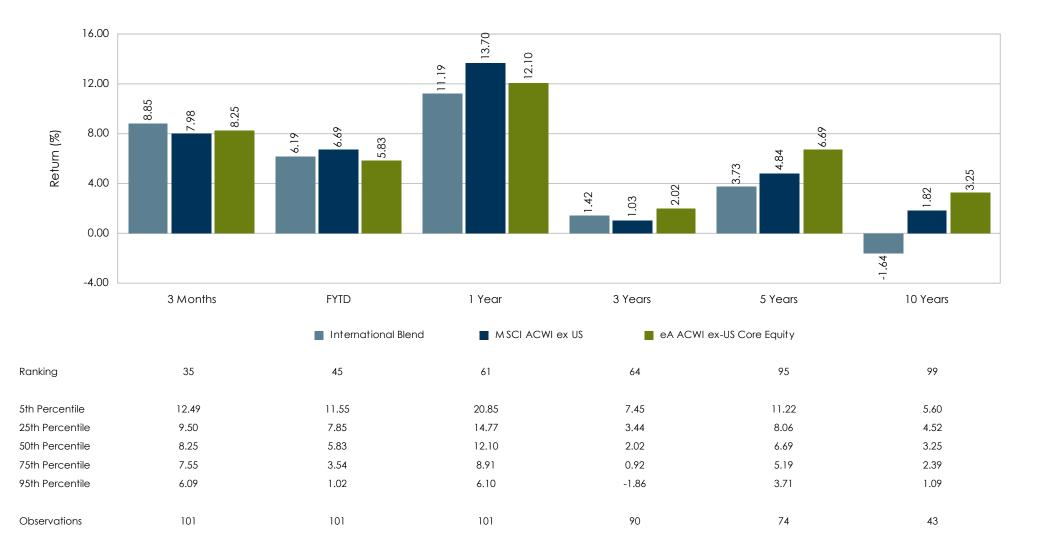






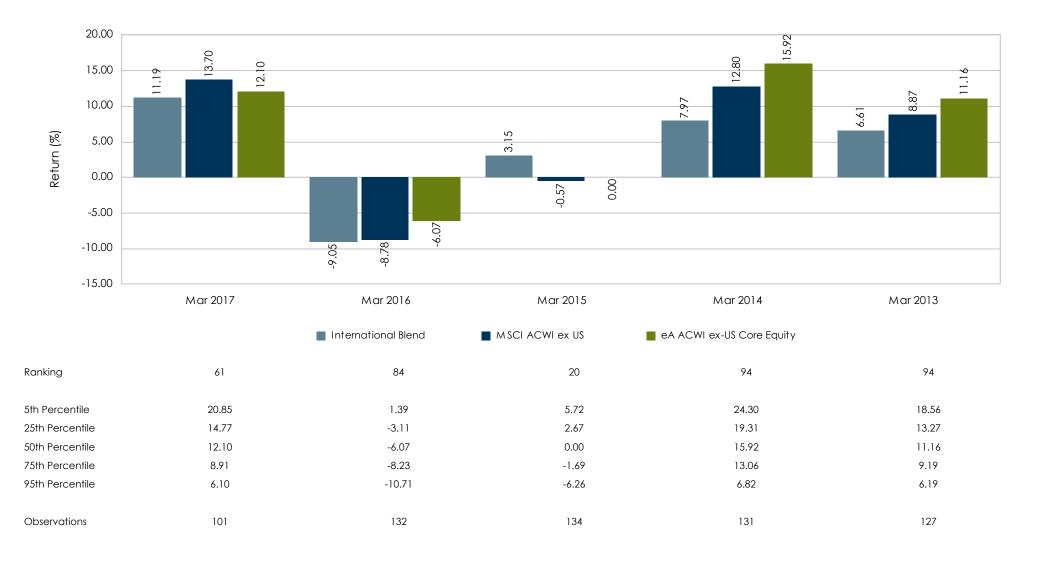
Characteristic and allocation charts represents data of the Investec International Dynamic Equity (Non-Mutual Commingled).

For the Periods Ending March 31, 2017



The rankings represent the portfolio's returns versus a peer universe. The rankings are on a scale of 1 to 100 with 1 being the best.

For the One Year Periods Ending March



The rankings represent the portfolio's returns versus a peer universe. The rankings are on a scale of 1 to 100 with 1 being the best.