For the Periods Ending March 31, 2017

Portfolio Description

- Strategy Large Cap Growth Equity
- Manager Atlanta Capital Management Company
- Vehicle Separately Managed Account
- **Benchmark** Russell 1000 Growth
- Performance Inception Date January 1998
- Fees Manager Fee 45 bps; Admin Fee 14.5 bps
- **Total Expenses** Approximately 66 bps

Portfolio Information

- Minimum initial investment \$50,000
- Minimum subsequent investments \$5,000
- Minimum redemption \$5,000
- The Portfolio is open once a month, on the first business day following the Portfolio Valuation date, to accept Member contributions or redemptions.
- The Portfolio is valued on the last business day of the month.
- The Administrator must have advance written notification of Member contributions or redemptions.

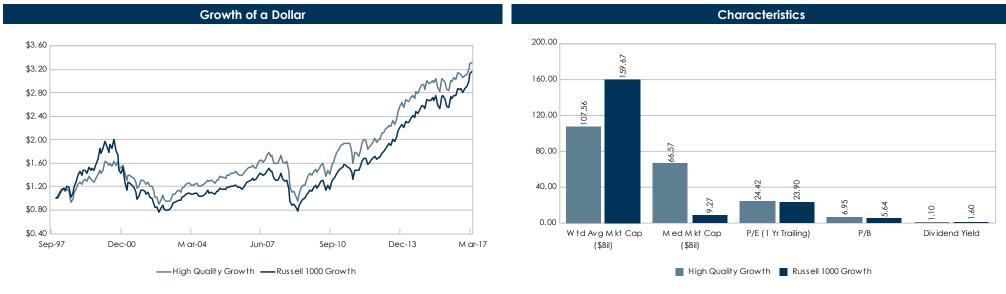
Portfolio Objectives and Constraints

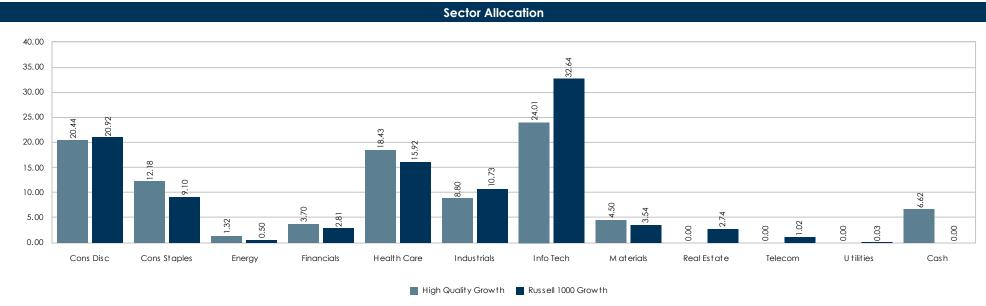
- Invests in large cap growth style common stocks of companies domiciled in the US or traded on the New York Stock Exchange.
- Outperform the Russell 1000 Growth over a complete market cycle (usually 3 to 5 years).
- Rank above median in a relevant peer group universe.
- Stock values fluctuate in response to the activities of individual companies, the general market and economic conditions. Shares of the Portfolio are neither insured nor guaranteed by any US Government agency, including the FDIC.

Dollar Growth Summary (\$000s)

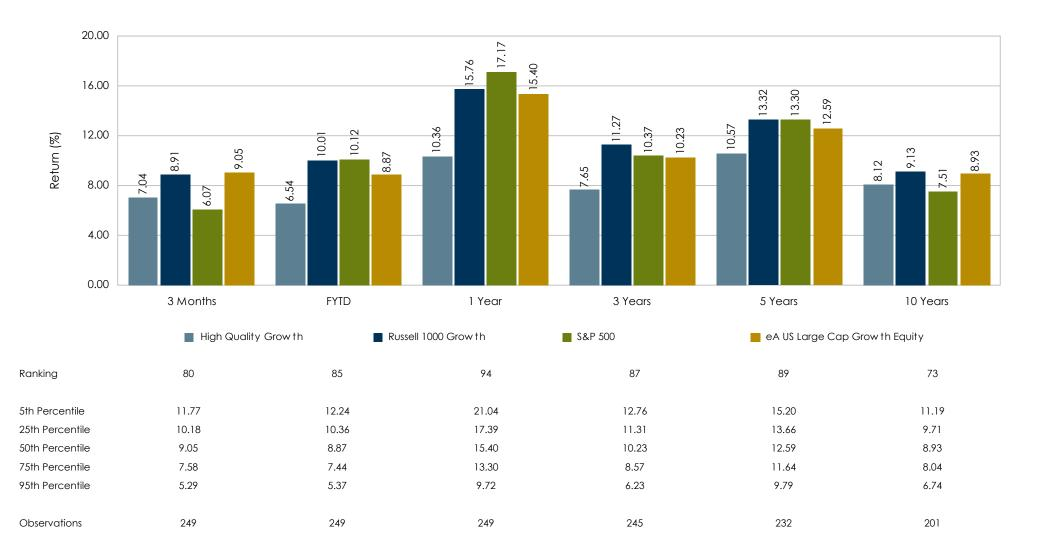
	FYTD	1 Year
Beginning Market Value	51,597	50,851
Net Additions	1,344	258
Return on Investment	3,448	5,279
Income	338	672
Gain/Loss	3,110	4,607
Ending Market Value	56,388	56,388

For the Periods Ending March 31, 2017



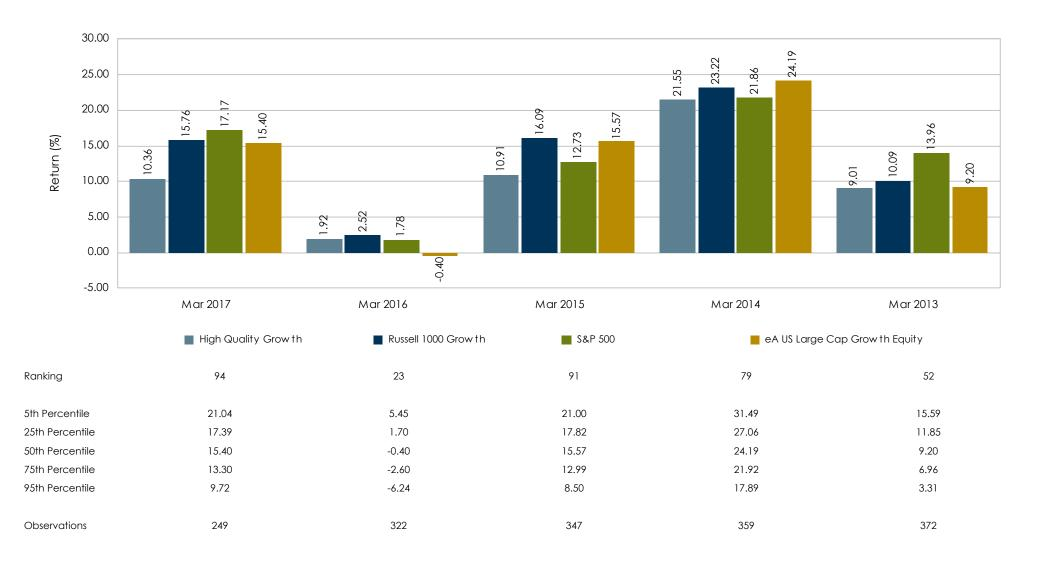


For the Periods Ending March 31, 2017



The rankings represent the portfolio's returns versus a peer universe. The rankings are on a scale of 1 to 100 with 1 being the best.

For the One Year Periods Ending March



The rankings represent the portfolio's returns versus a peer universe. The rankings are on a scale of 1 to 100 with 1 being the best.