FMIvT 1-3 Year High Quality Bond Fund

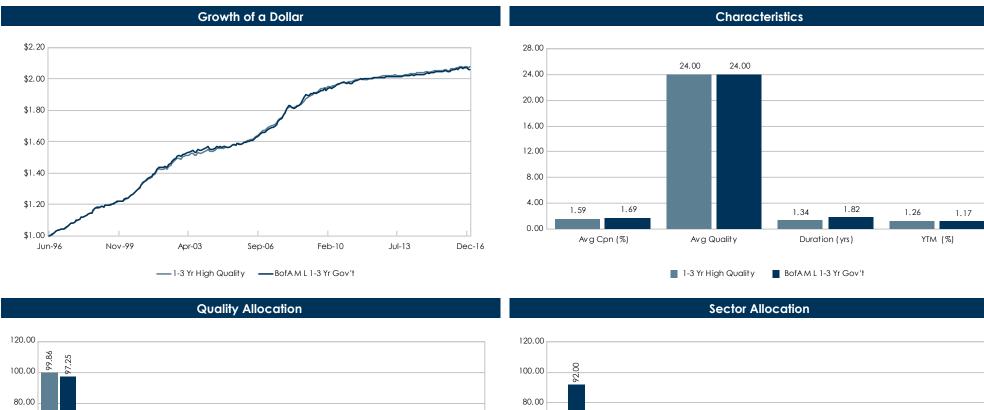
For the Periods Ending December 31, 2016

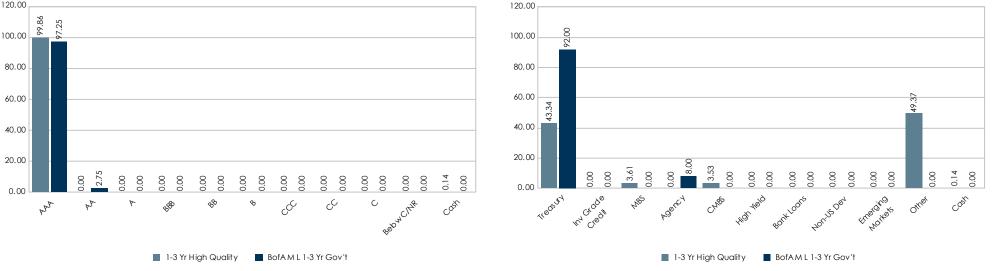
Portfolio Description	Portfolio Information		
Strategy Short Term Fixed Income Portfolio	Minimum initial investment \$50,000		
Manager Atlanta Capital Management Company	Minimum subsequent investments \$5,000		
Vehicle Separately Managed Account	Minimum redemption \$5,000		
Benchmark BofA ML 1-3 Yr Gov't	The Portfolio is open twice a month, on the first business day following a		
Performance Inception Date July 1996	Portfolio Valuation date, to accept Member contributions or redemptions.		
Fees Manager Fees - 10 bps; Admin Fees - 10.5 bps	 The Portfolio is valued on the 15th and last business day of the month. If the 15th is not a business day, the valuation is the next succeeding business day. The Administrator must have advance written notification of Member contributions or redemptions. 		
Total Expenses Approximately 22 bps			

Portfolio Objectives and Constraints	Dollar Growth Summary (\$000s)		
 Invests in Government and high quality securities while maintaining an	Beginning Market Value	FYTD	1 Year
average maturity of approximately two years.		375,598	501,194
 Outperform the BofA ML 1-3 Yr Gov't over a complete market cycle (usually 3	Net Additions	-37,499	-168,711
to 5 years).	Return on Investment	-587	5,028
Rank above median in a relevant peer group universe.	Income	1,174	5,777
 The Portfolio is subject to interest rate, credit and liquidity risk, which may	Gain/Loss	-1,761	-749
cause a loss of principal. Neither the Fund nor its yield is guaranteed by the US	Ending Market Value	337,511	337,5 11
Government.			

FMIvT 1-3 Year High Quality Bond Fund

For the Periods Ending December 31, 2016

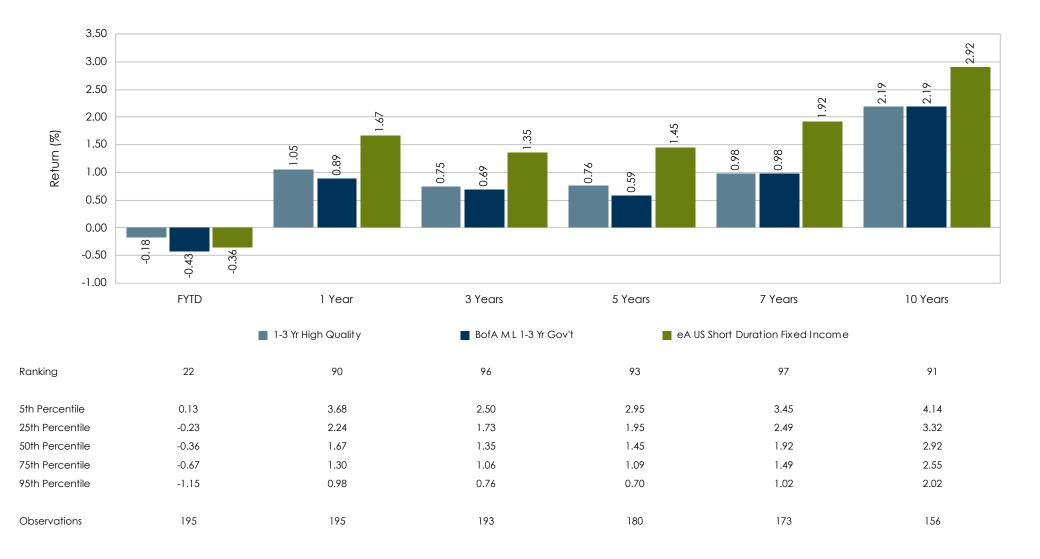




The Other sector consists of ABS, CMO, Convertibles, Municipals, Private Placements/144As and TIPS.

FMIvT 1-3 Year High Quality Bond Fund

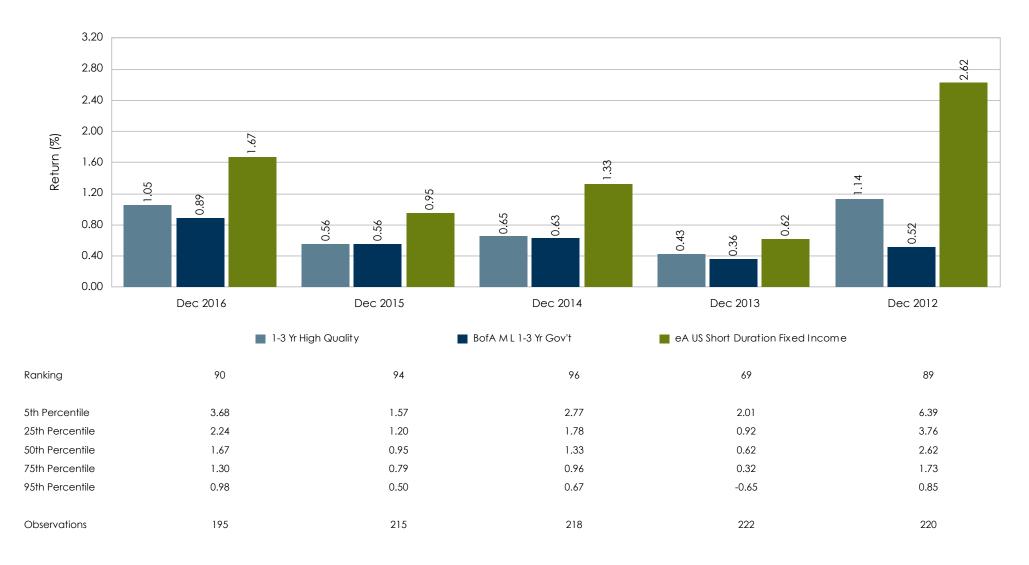
For the Periods Ending December 31, 2016



The rankings represent the portfolio's returns versus a peer universe. The rankings are on a scale of 1 to 100 with 1 being the best.

FMIvT 1-3 Year High Quality Bond Fund

For the One Year Periods Ending December



The rankings represent the portfolio's returns versus a peer universe. The rankings are on a scale of 1 to 100 with 1 being the best.